



Co-funded by the Horizon 2020 Framework Programme of the European Union

Practical Autonomous Cyberhealth for resilient SMEs & Microenterprises

Grant Agreement No. 883335 Innovation Action (IA)

Deliverable 2.3. Requirements & High-Level Design - Final

Document Identification					
Status	Final	Due Date	30/04/2022 (M20)		
Version	1.0	Submission Date	29/04/2022 (M20)		

Related WP	WP2, WP3, WP4, WP5 and WP6	Document Reference	1.0
Related Deliverable(s)	D2.1, D2.2, D2.4	Dissemination Level (*)	PU
Lead Participant	HPELB	Lead Author	Ludovic Jacquin (HPELB)
Contributors	PALANTIR consortium	Reviewers	Vangelis Logothetis (INCITES) Stelios Tsarsitalidis (UBITECH)



This document is issued within the frame and for the purpose of the *PALANTIR* project. This project has received funding from the European Union's Horizon2020 Framework Programme under Grant Agreement No. 883335. The opinions expressed and arguments employed herein do not necessarily reflect the official views of the European Commission.

This document and its content are the property of the *PALANTIR* Consortium. All rights relevant to this document are determined by the applicable laws. Access to this document does not grant any right or license on the document or its contents. This document or its contents are not to be used or treated in any manner inconsistent with the rights or interests of the *PALANTIR* Consortium or the Partners detriment and are not to be disclosed externally without prior written consent from the *PALANTIR* Partners.

Each PALANTIR Partner may use this document in conformity with the PALANTIR Consortium Grant Agreement provisions.

(*) Dissemination level: **PÚ**: Public, fully open, e.g. web; **CO**: Confidential, restricted under conditions set out in Model Grant Agreement; **CI**: Classified, **Int** = Internal Working Document, information as referred to in Commission Decision 2001/844/EC.

Document name:	Deliverable 2.3. Requirements & High-Level Design – Final					Page:	2 of 91
Reference:	1.0	Dissemination:	PU	Version:	1.0	Status:	Final



Document Information

List of Contributors	
Name	Partner
George Athanasiou, Maria Samara	DBC
Ludovic Jacquin, Supreshna Gurung	HPELB
Carolina Fernández, Maxime Compastié	i2CAT
Vangelis Logothetis, Ioannis Neokosmidis, Theodoros Rokkas	INCITES
Dimitris Papadopoulos, Antonis Litke	INFILI
Andreas Oikonomakis, Dimitris Santorinaios	NCSRD
Davide Sanvito	NEC
Akis Kourtis, Georgios Xylouris	ORION
Izidor Mlakar, Arton Lipaj	SFERA
Athanasios Priovolos, Georgios Gardikis	SPH
Antonio Pastor, Diego López	TID
Stelios Tsarsitalidis, Dimitris Klonidis	UBITECH
Gregorio Martínez Pérez, Antonio López Martínez, Manuel Gil Pérez, Félix Gómez Mármol	UMU

Document History						
Version	Date	Change editors	Changes			
0.4	14/04/22	HPELB	Draft for internal review			
0.8	22/04/22	HPELB	Draft for Quality Assurance review			
1.0	27/04/22	HPELB	Final version			

Quality Control						
Role	Who (Partner short name)	Approval Date				
Deliverable leader	HPELB	26/04/22				
Quality manager	INF	27/04/22				
Project Coordinator	DBC	28/04/22				

Document name:	Deliverable 2.3. Requirements & High-Level Design – Final				Page:	3 of 91	
Reference:	1.0	Dissemination:	PU	Version:	1.0	Status:	Final



Executive Summary

This document presents the requirements for the PALANTIR solution, and the high-level architecture designed by the consortium to meet those requirements. This version of the document, based on the interim version published in month 6 (February 2021), considers the feedback from the first cycle of development and the Advisory Board. The comprehensive list of the changes since the interim version is available in Appendix E.: Summary of changes since D2.1.

PALANTIR offers a cybersecurity solution tailored for Small and Medium Enterprises and Micro Enterprises, based on the Security-as-a-Service business model. PALANTIR builds on three sets of innovative technologies:

- Network Function Virtualisation, Security Capabilities Orchestration and Remote Attestation to create a flexible, low cost and trustworthy Security-as-a-Service offering.
- **Distributed collection, Machine Learning and Policy-based remediation** to create advanced threat intelligence with a live threat sharing capability.
- Multi-attribute risk assessment, cost/benefit forecasts and Security Capabilities to link risk assessment with the cybersecurity offering.

The requirements are elicited from the PALANTIR target market using four methods:

- An **online End-user Questionnaire**, which is partially using the Analytic Hierarchy Process and focuses mainly on business prioritization. The End-user Questionnaire was answered by 31 external end users who may be interested in using PALANTIR.
- An **online Technical Questionnaire**, which targets Subject Matter Experts and focuses mostly on technologies. The Technical Questionnaire was answered by 27 Subject Matter Experts, from within and outside the consortium.
- An **internal requirement analysis** that leverages the broad scope of technical expertise inside the consortium to define the requirements to successfully conduct the PALANTIR use case demonstrations.
- An **analysis of the different laws and regulations** that are currently in place and apply to PALANTIR.

Using the aforementioned methods, a final list of 63 functional and 28 non-functional requirements is incorporated into this deliverable, accommodating the feedback derived from the Advisory Board and the initial development and integration cycles. It should be noted that the analysis of the PALANTIR Use Cases is included in D2.4 instead of this document. Nevertheless, the requirements stemming from this analysis are included in this document.

Considering the requirements defined for the initial phase of PALANTIR, the architecture designed by the consortium is described. This architecture defines more precisely the main components of the PALANTIR technical solution:

- The **Security Capabilities Hosting Infrastructure**, both in terms of the physical platform and the required operating environment, processes the PALANTIR users' (i.e., the SMEs) network traffic and enforces the Security-as-a-Service solution purchased by the users.
- The **Security Capability Orchestration** is responsible for managing the Security Capabilities used by the Security-as-a-Service offering, by deploying and orchestrating capabilities on the hosting infrastructure as required.
- The **Trust, Attestation and Recovery** monitors the hosting infrastructure to ensure that the physical platform and Security Capabilities are trusted (i.e., operating as it is meant to), to detect faults and breaches and to recover from any anomalous event.
- The **Threat Intelligence** complements the Security Capabilities by providing PALANTIR with advanced analytics based on Machine Learning and Deep Learning. The Threat Intelligence leverages data collected within the hosting infrastructure and from the other components. A

Document name:	Deliverable 2.3. Requirements & High-Level Design – Final					Page:	4 of 91
Reference:	1.0	Dissemination:	PU	Version:	1.0	Status:	Final



Remediation and Recommendation engine is provided to facilitate an automated remediation of the detected threats.

- The **Risk Analysis Framework** equips customers of PALANTIR with the ability to identify the security risk associated with their information and communication technology systems.
- The **PALANTIR Portal** is the single pane of glass for PALANTIR operators and users, presenting the different dashboards and enabling threat sharing between PALANTIR users.

The interactions between components are described, while the interfaces are specified in subsequent deliverables from the other work packages.

Document name:	Deliverable 2.3. Requirements & High-Level Design – Final					Page:	5 of 91
Reference:	1.0	Dissemination:	PU	Version:	1.0	Status:	Final



Table of Contents

Document Informatio	n						3	
Executive Summary								
Table of Contents							6	
List of Tables							8	
List of Figures							9	
List of Abbreviations and Acronyms								
1. Introduction							12	
1.1. Objectives and	goal	of the deliverab	le				12	
1.2. Relation to other	er Wo	ork Packages an	d Tasks				12	
1.3. Changes betwe	en D2	2.3 and D2.1						
2. PALANTIR Requir	remen	nts					14	
2.1. Requirement el	icitati	ion methodolog	y				14	
2.1.1. End-user	Ques	tionnaire					15	
2.1.2. Technica	l ques	stionnaire					18	
	•							
		-						
2.2. Requirements .								
3. PALANTIR Archit								
3.1. PALANTIR Co	•							
							31	
							32 35	
	_						40	
			-				43	
	-						43	
3.2. Inter-Compone	nt inte	erfaces					45	
3.2.1. Security	Capal	oilities Hosting	Infrastructure				46	
· · · · · · · · · · · · · · · · · · ·	_						46	
· · · · · · · · · · · · · · · · · · ·	•						46	
	_						47	
			•				47	
	•						48 49	
Conclusions								
References								
Appendix A.: End-use								
* *	•							
Appendix B.: Technical questionnaire and results collected								
Appendix D.: Advisory Board feedback								
Tappondia D., Maviso.	. y 100	ara recubuck	••••••	••••••	••••••	••••••		
Document name:		erable 2.3. Require				Page:	6 of 91	
Reference:	1.0	Dissemination:	PU	Version:	1.0	Status:	Final	



Appendix E.: Summary of changes since D2.1.....90

Document name:	Deliverable 2.3. Requirements & High-Level Design – Final					Page:	7 of 91
Reference:	1.0	Dissemination:	PU	Version:	1.0	Status:	Final



List of Tables

Table 1: Structure of requirements table	19
Table 2: The requirements table	21
Table 3: Generic requirements related to most components	30
Table 4: Requirements related to the Security Capabilities Hosting Infrastructure component	31
Table 5: Requirements related to the Security Capabilities component	34
Table 6: Requirements related to the Security Capabilities Orchestration component	37
Table 7: Requirements related to the Threat Intelligence component	39
Table 8: Requirements related to the Trust, Attestation and Recovery component	42
Table 9: Requirements related to the Risk Analysis Framework component	43
Table 10: Requirements related to the PALANTIR Portal component	45
Table 11: The Saaty Rating Scale	85
Table 12: RI values for different values of n	86



List of Figures

Figure 1: Factors affecting PALANTIR adoption and evolution	16
Figure 2: End-user survey introductory page	
Figure 3: End-user survey AHP methodology	17
Figure 4: Example of AHP questions	
Figure 5: Conceptual PALANTIR solution	
Figure 6: High level PALANTIR architecture	
Figure 7: Logical view of the PALANTIR infrastructure	
Figure 8: The SecaaS component architecture	
Figure 9: Modules within the SCO and relation between it and other components	
Figure 10: TAR subcomponents and interactions with other PALANTIR components	
Figure 11: Overview of PALANTIR components	
Figure 12: Overview of the PALANTIR proposed architecture	
Figure 13: AHP scale definition	
Figure 14: Factors affecting PALANTIR adoption and evolution	
Figure 15: Overview of the PALANTIR proposed architecture	
Figure 16: Analytic Hierarchy Process steps	
Figure 17: Multi-level hierarchy of interrelated criteria and sub-criteria	



List of Abbreviations and Acronyms

Abbreviation / acronym	Description							
AB	Advisory Board							
AE	Attestation Engine							
AHP	Analytic Hierarchy Process							
APT	Advanced Persistent Threat							
AI	Artificial Intelligence							
CAPEX	Capital expenditures							
CERT	Computer Emergency Response Team							
CI	Consistency Index							
CNF	Container-based Network Functions							
CPE	Customer Premises Equipment							
CR	Consistency Ratio							
CSIRT	Computer Incident Response Team							
DL	Deep Learning							
DSS	Decision Support Systems							
	Deliverable number <i>y</i> , belonging to WP number <i>x</i>							
Dx.y EC								
	European Commission							
EMS	Element Management System							
FSM	Fault and Breach Management							
GDPR	General Data Protection Regulation							
HSPL	High-level Security Policy Language							
ICT	Information and Communication Technologies							
IDPS	Intrusion Detection and Prevention System							
IoC	Indicator of Compromise							
IR	Incidence Response							
IT	Information Technology							
KPI	Key Performance Indicator							
MANO	Management and orchestration (NFV)							
ME	Micro Enterprise							
MEC	Multi-Access Edge Computing							
MISP	Malware Information Sharing Platform							
MitM	Man-in-the-middle							
ML	Machine Learning							
MSPL	Medium-level Security Policy Language							
NFV	Network Function Virtualisation							
NFVI	Network Function Virtualised Infrastructure							
NIST	National Institute of Standards and Technology							
NS	Network Service							
OPEX	Operating expenditures							
RAF	Risk Analysis Framework (component)							
RM	Reference Measurement							
Document name:	Deliverable 2.3. Requirements & High-Level Design – Final Page: 10 of 91							

Document name:	Deliverable 2.3. Requirements & High-Level Design – Final					Page:	10 of 91
Reference:	1.0	Dissemination:	PU	Version:	1.0	Status:	Final



Abbreviation /	Description
acronym	Description
RoT	Root of Trust
SCC	Security Capabilities Catalogue (subcomponent)
SCHI	Security Capabilities Hosting Infrastructure (component)
SCO	Security Capabilities Orchestration (component)
SDN	Software-Defined Networking
SecaaS	Security-as-a-Service
SEM	Security Element Manager
SME	Small and Medium Enterprise
SO	Security Orchestrator
SOC	Security Operations Center
SIEM	Security Information and Event Management
STIX	Structured Threat Information Expression
TAR	Trust, Attestation and Recovery (component)
TAXII	Trusted Automated Exchange of Intelligence Information
TCG	Trusted Computing Group
TPM	Trusted Platform Module
TI	Threat Intelligence (component)
Tx.y	Task number y, belonging to WP number x
UI	User Interface
VDU	Virtual Deployment Unit
VIM	Virtual Infrastructure Manager
VL	Virtual Link
VM	Virtual Machine
VNF	Virtual Network Function
WAN	Wide Area Network
WAN-Edge SIEM	WAN-Edge based Security Information and Event Management
WLAN	Wireless Local Area Network
WP	Work Package
xNF	(any) Network Function

Document name:	Deliverable 2.3. Requirements & High-Level Design – Final					Page:	11 of 91
Reference:	1.0	Dissemination:	PU	Version:	1.0	Status:	Final



1. Introduction

1.1.Objectives and goal of the deliverable

PALANTIR creates a technical framework enabling the provision of next-generation, cost-effective Security-as-a-Service (SecaaS) services for Small and Medium Enterprises (SMEs) and Micro-Enterprises (MEs), by leveraging and improving novel technologies such as:

- Network Function Virtualisation, Security Capability Orchestration and Remote Attestation, to create a low-cost SecaaS offering: PALANTIR supports three delivery modes. Cloud SecaaS follows in the model of hosted Managed Security Services; Lightweight SecaaS is deployed in a standalone device at the premises of the client, following the model of Customer Premises Equipment (CPE); and Edge SecaaS is hosted at the network edge following the paradigm of Multi-Access Edge Computing (MEC). The variety of delivery modes provides a variety of options to the SecaaS clients.
- **Distributed collection, Machine Learning and Policy-based remediation** to create improved threat intelligence with live threat sharing: anonymised threat data and high-level remediation policies can propagate through SecaaS clients. High-level policies can be translated locally to actionable security rules for each client, providing near-instantaneous protection from a newly discovered threat.
- Multi-attribute risk assessment and a novel Security Capability Catalogue to link risk assessment with the service market and ensure that clients are matched with appropriate solutions within their budget and tailor-made to their needs. The Service Catalogue democratises access to multiple service developers.

This document is the deliverable 'D2.3. Requirements & High-Level Design – Final' which comprises the outcome of the task 'T2.1 Requirements elicitation and architecture design'. Task T2.1 oversees the collection, identification, and analysis of the requirements from the different stakeholders of PALANTIR (end users, infrastructure providers, security capability developers, cyber-security agencies, etc.). As such, this deliverable contains the elicitation of user and technical requirements. This task is also in charge of designing the high-level architecture of PALANTIR and defining the interactions between the main components at a macro level. The outputs of this task are a list of requirements for both the PALANTIR platform functionalities and operation. The architecture is presented through block diagrams to drive the more detailed specification of each component.

The primary audience of this document consists of the members of the consortium that participate in the design and development of the components and modules of the PALANTIR system. Additionally, the document is of wider interest to stakeholders that are active in the domains of cybersecurity, Big Data analysis, Artificial Intelligence deployed for security purposes and Risk Assessment, including researchers participating and contributing to H2020 projects under the aforementioned topics.

1.2. Relation to other Work Packages and Tasks

Within Work Package (WP2), this specific deliverable and task (T2.1) is strongly related with the other tasks, namely T2.2 Legal and Business compliance, T2.3 Use case analysis and T2.4 Threat and Attack surface analysis in the sense that together they fulfil the dominant role of defining the PALANTIR project, its scope analysis and overall specification. Moreover, the requirements elicited and analysed in this deliverable, along with the PALANTIR architecture, drive the development work that takes place under the following Work Packages:

• WP3 Secure Service Ecosystem for SMEs and MEs, which aims at delivering the virtualised security services, as well as the framework for their management and orchestration and automated response, and the risk analysis framework to assess and quantify potential security threats associated with different SME/ME assets.

Document name:	Deliverable 2.3. Requirements & High-Level Design – Final					Page:	12 of 91
Reference:	1.0	Dissemination:	PU	Version:	1.0	Status:	Final



- WP4 Threat Management and Sharing, which aims at implementing the catalogue of the security services developed in WP3, accompanied by the appropriate hardware and software integrity attestation and performance verification tools, as well as the Dashboard for the overall management of the PALANTIR framework.
- **WP5 Hybrid Threat Intelligence**, which aims at delivering the analytics framework for distributed network traffic collection, anomaly detection, threat classification and recommendation and remediation.

The outcomes of this deliverable are mainly used as input to the technical deliverables of WP3-4-5, as well as the overall integration plans of WP6.

1.3. Changes between D2.3 and D2.1

A list of the changes since the interim version of this document is available in Appendix E.: Summary of changes since D2.1

Document name:	Deliverable 2.3. Requirements & High-Level Design – Final					Page:	13 of 91
Reference:	1.0	Dissemination:	PU	Version:	1.0	Status:	Final



2. PALANTIR Requirements

This document contains the initial set of requirements for PALANTIR. The consortium elected to focus on high-level requirements during the initial phase of the project. These high-level requirements are then refined within the implementation work packages (WP3, WP4, WP5 and WP6) into more detailed requirements that are relevant to the implementation of each WP. WP2 is overseeing the other WPs, particularly throughout the refinement phase, to ensure that the detailed requirements are aligned.

2.1. Requirement elicitation methodology

PALANTIR offers Security-as-a-Service in a variety of delivery modes (cloud/light/edge) allowing clients not only to select the level of protection that best fits their needs but also the level of information they would like to communicate to and receive from other PALANTIR users. To this end, it leverages (i) a Risk Analysis Framework that allows the quantification of security/privacy threats based on security/privacy impact assessment and its correlation with the attack surface analysis; (ii) Network Function Virtualisation (NFV) for virtualization and dynamic placement of security appliances in the network; (iii) a hybrid Threat Intelligence framework for real-time incident detection and mitigation; and (iv) a Trust and Attestation framework for securing both infrastructure and services. Three high-level use cases are identified as the most relevant for PALANTIR and are described in detail in D2.4:

- Use Case #1: Securing private medical practices with lightweight SecaaS for the protection of medical data, illustrating relevant cases of incident detection and mitigation activities to safeguard patient data and prevent medical identity theft.
- *Use Case* #2: Uninterrupted Electronic Commerce with Cloud SecaaS assessing the effectiveness of the PALANTIR framework around secure electronic commerce, with the example of a typical retail and service-oriented microenterprise that uses PALANTIR to combat attacks, attest the integrity of the infrastructure and exploit the threat sharing capabilities of the platform.
- Use Case #3: Live Threat Intelligence Sharing in a large-scale Edge scenario that demonstrates the PALANTIR SecaaS-protected network on a realistic, large-scale scenario, in which it is tasked with jointly analysing data from multiple vendors (i.e., SMEs & MEs) and with leveraging cyber threat intelligence information to and from national and international knowledge sharing infrastructures (e.g., Malware Information Sharing Platform MISP instances) to deploy tailored cybersecurity measures.

In the context of D2.3, the high-level requirements that drive the design task were identified. For the elicitation of the requirements, three sources were used:

- External Requirements: they are gathered through two online surveys, aimed at prioritizing the use cases and collecting additional requirements from technical experts and end users.
- **Internal Requirements:** they are implied by the technology elements, use cases and user stories, as selected by the PALANTIR consortium and expressing the desired functionalities and interactions with users.
- Advisory Board (AB) feedback: the AB members were presented the project during a dedicated AB meeting, and they also have access to the different working documents of the PALANTIR project. They provided their feedback, both orally and in writing, to the consortium and some comments relate to the requirements.

The overall requirements analysis and consolidation is based on the well-established process of dividing the requirements into two categories: functional and non-functional. The functional aspect of the requirements analysis focuses on what a system must do to produce the required operational behaviour. This includes inputs, outputs, states, functions, and transformation rules. Functional requirements are the primary source of the requirements that is eventually reflected in the system specification. These have been further grouped accordingly into various groups, based on their origin. A non-functional requirements analysis focuses on what other technical features a system must have in place to facilitate

Document name:	Deliverable 2.3. Requirements & High-Level Design – Final					Page:	14 of 91
Reference:	1.0	Dissemination:	PU	Version:	1.0	Status:	Final



the service provision; therefore, the listed non-functional requirements have been also organised in a number of thematic categories.

2.1.1. End-user Questionnaire

For the End-user Questionnaire, a subset of questions leverages the Analytic Hierarchy Process (AHP), which is detailed in Appendix C.: Using the AHP Framework.

2.1.1.1. Determining the set of criteria and factors to be used in the surveys

To identify the factors that influence the adoption of PALANTIR, a survey was designed in WP2 in line with the AHP methodology.

For this purpose, the following set of criteria covering a wide range of factors were initially defined:

- Business aspects: Factors related to product adoption and economic aspects
- Delivery models, services: Covering ways that services are delivered to end-users
- Cybersecurity services: Related to services offered to end-users
- Novel features: Novel features part of PALANTIR's proposal
- GDPR compliance: GDPR related topics

Each of these criteria was further broken down into sub-criteria that are usually indicative attributes that can be quantified and are closely related to the criteria.

For the **Business aspects** criterion, five sub-criteria have been identified:

- Cost for training and cybersecurity solutions: cost associated to training and the use of cybersecurity solutions
- Clearly defined acceptable use of networks & systems: knowledge of how resources are utilised to maintain cyber hygiene
- **Skills and regular training of personnel:** the ability to enhance workforce skill and regularly train personnel
- Regular review of guidelines and measures: being well informed on best practises related to cybersecurity
- **Incident response plan:** having the ability to counteract cyber attacks

For the **Delivery models, services** criterion, three sub-criteria have been identified:

- Cloud-hosted cybersecurity services: services offered through the cloud
- Customer Premises Equipment Security-as-a-Service (CPE SaaS): services provided with customer premises equipment
- WAN-Edge based Security Information and Event Management (WAN-Edge SIEM): services offered using WAN-edge architecture

For the **Cybersecurity services** criterion, five sub-criteria have been identified:

- Malware/APT protection: protection against malware and advanced persistent threats
- Traffic filtering/Firewall: filtering and monitoring of incoming and outgoing traffic
- WLAN encryption: securing a wireless network from unauthorised access
- Data breach monitoring: traffic monitoring for suspicious activity
- Deep packet inspection: inspection of IP packets to prevent attacks

For the **Novel features** criterion, four sub-criteria haves been identified:

- **Hybrid** (**rule-based** + **AI-powered**) **cybersecurity:** hybrid utilisation of rule-based and machine learning
- Virtualised services: software enabled cybersecurity services
- Threat Remediation capabilities: identification and resolution of threats
- Attestation of underlying infrastructure: authentication of hardware and software configuration

For the **GDPR compliance** criterion, three sub-criteria have been identified:

Document name:	Deliverable 2.3. Requirements & High-Level Design – Final					Page:	15 of 91
Reference:	1.0	Dissemination:	PU	Version:	1.0	Status:	Final



- Threat information exchange: sharing of information to establish a more resilient cyber protection ecosystem
- Anonymisation of data: the de-identification of personally identifiable information
- Partial/full identifiability: compliance to partial or full identifiability

The full list of the criteria and the corresponding sub-criteria is illustrated at the following figure.

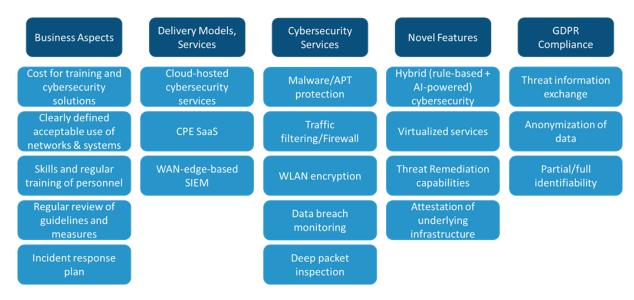


Figure 1: Factors affecting PALANTIR adoption and evolution

2.1.1.2. Survey Description

The survey was implemented in the form of an online set of questions created using LimeSurvey (https://www.limesurvey.org/), an open-source tool for web surveys, and hosted on INCITES' servers.

An introductory page provides information on the project and the AHP methodology as portrayed indicatively in the following figures.

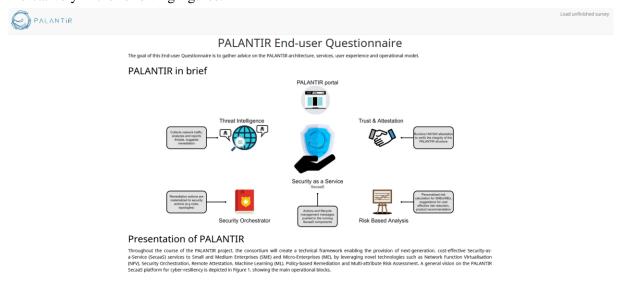


Figure 2: End-user survey introductory page

Document name:	Deliverable 2.3. Requirements & High-Level Design – Final					Page:	16 of 91
Reference:	1.0	Dissemination:	PU	Version:	1.0	Status:	Final






Figure 3: End-user survey AHP methodology

Figure 4 depicts an example of the AHP question implementation in the survey. Due to technical limitations of the survey tool used, the [1,9] range described in the methodology has been adapted into a [0,8] range while left hand side selection utilises the [-8,0] range. These adaptations come without loss in methodological effectiveness as the numerical representation of the responders' assessments remains unaffected.

Cybersecurity Services

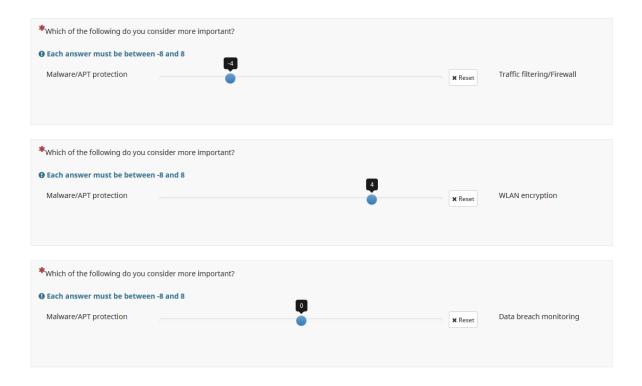


Figure 4: Example of AHP questions

Document name:	Deliverable 2.3. Requirements & High-Level Design – Final					Page:	17 of 91
Reference:	1.0	Dissemination:	PU	Version:	1.0	Status:	Final



Including a total of 73 questions, some of them not AHP-based, the questionnaire is able to provide a complete picture of the end-users with regards to cybersecurity matters and how they evaluate the importance of the criteria and sub-criteria described in section 2.1.1.1. The full content of the End-user Questionnaire is available in Appendix A.: End-user questionnaire.

2.1.2. Technical questionnaire

To elicit the technical requirements for the PALANTIR architecture, a panel of Subject Matter Experts was surveyed through an online questionnaire. Given the broad technical coverage of the consortium, the Subject Matter Experts were selected within the partners' employees that are not part of the project.

While the full questionnaire is available in Appendix B.: Technical questionnaire, an overview of the survey is presented in this section. After a presentation of PALANTIR (including the demonstration of the use cases), the participants were asked questions about their Company and job position, their recommendations about the PALANTIR Infrastructure, the Cybersecurity Services, the Threat Intelligence engine, the Threat Remediation features, the Risk-based Analysis, the User Interface and Experience, and the legal and regulation compliance. The insights, inferred from the participants' answers, are then transformed into requirements. More specifically, PALANTIR prioritises the most requested features — and discarded the unambiguously irrelevant features, considering the features with a similar number of positive and negative votes as optional. The wording used to specify the importance of each requirement is explained in detail in section 2.2.

2.1.3. Internal requirements

The internal requirements analysis process relies heavily on the involvement of the stakeholders in the whole value chain that the project brings. The PALANTIR consortium includes all necessary stakeholders of the respective value chain and the whole methodology followed has been aligned with this feature of the project. The consortium includes technology developers as well as service providers, integrators, and SecaaS clients who are involved in the project through the pilot activities. This approach allows for a credible validation of the PALANTIR concept, along with different deployment configurations and service operations plans.

It should be noted that the analysis of the PALANTIR Use Cases is included in D2.4 instead of this document. Given that D2.4 also describes the Threat analysis framework and Risk-based assessment methodology to be adopted by the PALANTIR Use Cases, the partners considered that a detailed description of the PALANTIR scenarios preceding the aforementioned methodology would provide a more natural flow to the reader. Nevertheless, the requirements stemming from this analysis are included in this document.

2.1.4. Law regulations compliance

The PALANTIR law regulation compliance is derived from the analysis of the relevant legislations:

- ENISA's Regulation is the Regulation (EU) 2019/881 of the European Parliament and of the Council of 17 April 2019 on ENISA (the European Union Agency for Cybersecurity) and on information and communications technology cybersecurity certification and repealing Regulation (EU) No 526/2013 (Cybersecurity Act). By making the relevant information available to the public, ENISA, as established by Regulation (EU) No 526/2013 of the European Parliament and of the Council, contributes to the development of the cybersecurity industry in the Union, in particular SMEs and start-ups. ENISA strives for closer cooperation with universities and research entities in order to contribute to reducing dependence on cybersecurity products and services from outside the Union and to reinforce supply chains inside the Union.
- General Data Protection Regulation (GDPR): Regulation (EU) 2016/679 of the European Parliament and of the Council of 27 April 2016 on the protection of natural persons regarding the processing of personal data and on the free movement of such data and repealing Directive 95/46/EC (General Data Protection Regulation) (Text with EEA relevance): The GDPR is in place to safeguard citizens' rights in terms of privacy and data protection. It applies to all

Document name:	Deliverable 2.3. Requirements & High-Level Design – Final					Page:	18 of 91
Reference:	1.0	Dissemination:	PU	Version:	1.0	Status:	Final



components that store or process personal data. It also includes data portability to ensure compliance with EU competition laws and avoid customer lock-in conditions.

- Open Internet Regulation: Regulation (EU) 2015/2120 of the European Parliament and of the Council of 25 November 2015 laying down measures concerning open internet access and amending Directive 2002/22/EC on universal service and users' rights relating to electronic communications networks and services and Regulation (EU) No 531/2012 on roaming on public mobile communications networks within the Union (Text with EEA relevance): The Open Internet Regulation establishes rules for net neutrality. It lists traffic classification and rate limiting for the purpose of security as a fair practice. PALANTIR should include a level of transparency on why limiting rules might be applied.
- Directive 2002/58/EC of the European Parliament and of the Council of 12 July 2002 concerning the processing of personal data and the protection of privacy in the electronic communications sector (Directive on privacy and electronic communications): This Directive is expected to be replaced by an ePrivacy Regulation that is being proposed. It applies to communication providers that need to ensure the security and confidentiality of personal communications, and it is extended to safeguard cookies and other online identifiers.
- **European Charter of Fundamental Human Rights**, especially Article 8(1) on the protection of personal data, establishes privacy as a fundamental human right.
- Treaty of Amsterdam (1997/1999 establishing the protected grounds against discrimination) & Treaty of Lisbon (2007/2009 making the ECHR Bill of Rights legally binding): The definition of discrimination can be considered free-standing and useful to protect citizen rights in data processing activities that can profile their behaviour.

A detailed analysis of the ethical and regulatory framework that applies to PALANTIR is included in deliverables D1.2 and D1.3, which provides ethical and regulatory compliance specifications for the PALANTIR ecosystem. The basis for the derived requirements is that:

- PALANTIR's end-to-end decision making needs to be transparent: This applies to processing (based on the GDPR) and to traffic management (based on the Open Internet Regulation).
- The data subject should be able to control their data.
- No unnecessary processing or profiling should take place.
- There should be accountability and access to a Data Protection Officer and to all related Data Protection Information.
- In case of a data breach, there should be fast response and a timely notification should be sent by the Service Provider.

2.2. Requirements

PALANTIR adopts a compact tabular format to document system requirements. The purpose is, on one hand, to include all necessary information needed to accompany each requirement, while, on the other hand, to follow a format as compact as possible, saving space and facilitating the browsing of the requirements list. Table 1 below shows the structure of the requirements table.

Table 1: Structure of requirements table

Group X.Y: [Group description]						
Req. ID	Requirement description Origin of requirement					
[RX.Y.Z]	[Description] [Origin]					

The attributes of the requirements are as follows:

Group description: To facilitate management, requirements are organised in groups. Each group is labelled by two digits (X.Y)

Document name:	Deliverable 2.3. Requirements & High-Level Design – Final				Page:	19 of 91	
Reference:	1.0	Dissemination:	PU	Version:	1.0	Status:	Final



- The first digit (X) denotes whether the group includes functional (1) or non-functional (2) requirements. Functional requirements are related to a specific capability of the system (what the system does), whereas non-functional ones are related to a specific quality of the system (how the system does it).
- The second digit (Y) denotes the specific subgroup, as follows:
 - Functional requirements are mostly grouped by the functional aspect of the system to which they are related (e.g., threat sharing, secure services etc.). Currently, functional requirement groups in PALANTIR are:
 - 1.1. Generic functional requirements
 - 1.2. Use Case-Specific functional requirements
 - 1.3. Secure Service Ecosystem requirements (mostly related to WP3 scope)
 - 1.4. Threat Management and Sharing requirements (mostly related to WP4 scope)
 - 1.5. Hybrid Threat Intelligence requirements (mostly related to WP5 scope)
 - Non-functional requirements are mostly grouped by the specific quality attribute of the system which they address. Currently, non-functional requirement groups in PALANTIR are:
 - 2.1. Scalability
 - 2.2. Performance
 - 2.3. Security and privacy
 - 2.4. Reliability and availability
 - 2.5. Manageability and flexibility
 - 2.6. Modularity
 - 2.7. Openness and Extensibility

Requirement ID: This is a unique identifier for each requirement, facilitating reference to it for traceability purposes. It has the structure RX.Y.Z where X.Y is the ID of the group (see above) to which the requirement belongs, and Z is the sequence number of each requirement within the group, starting with 1.

Requirement description: This includes a brief, yet complete, description of the requirement. It must be stressed out that the requirements are system-wide: they refer to a feature of the system as a whole, without going into individual components. The wording within each requirement shows the requirement level, i.e., whether the requirement is mandatory, recommended, or optional. This follows the widely adopted meanings defined in RFC 2119 [1]. More specifically:

- "MUST" / "SHALL" / "MUST NOT" / "SHALL NOT" denotes a mandatory requirement which needs to be fulfilled.
- "SHOULD" / "RECOMMENDED" / "SHOULD NOT" / "NOT RECOMMENDED" denotes a recommended requirement, which can be ignored following appropriate justification and after the implications have been understood and fully weighed.
- "MAY" denotes a truly optional requirement.

The words above are always in capital to stand out from the rest of the description.

Origin of requirement: This is a brief, yet clear, pointer to where the requirement originates from. This might be the scope baseline of the project, as laid out in the Description of Action, a specific use case, an expressed need or a consultation from an external stakeholder, a suggestion from an expert within

Document name:	Deliverable 2.3. Requirements & High-Level Design – Final				Page:	20 of 91	
Reference:	1.0	Dissemination:	PU	Version:	1.0	Status:	Final



the project team or an input from the anonymous questionnaires. The reference must be complete enough so that one can trace back to the originator of the requirement to ask for specific clarifications or further inputs – always respecting the anonymity of external experts, if so required.

Definition of KPIs: The requirements listed in this document need to be translated into measurable KPIs, which are then used to validate the implementation of the PALANTIR solution. The KPIs are defined and validated in WP6, which documents the KPIs and associated validation procedures in D6.1 Integration & Validation Report: Use case results and playbook (first prototype), and D6.2 Integration & Validation Report: Use case results and playbook (final prototype).

Table 2: The requirements table

Req. ID	Requirement description	Origin of requirement
Group 1.1.: Ger	neric functional requirements	
R1.1.1	The platform SHALL provide registration and sign-in functionalities for the following roles: users, administrators.	Description of Action.
R1.1.2	The platform SHALL provide a dashboard in order to present results of analysis.	Description of Action.
R1.1.3	The platform SHALL provide near-real-time (NRT) data processing functionalities.	Technical Questionnaire: question 16. Description of Action.
R1.1.4	The platform SHOULD implement communication between PALANTIR components with a lightweight message queue	Description of Action.
Group 1.2.: Use	Case-Specific functional requirements	
R1.2.1	PALANTIR providers host SHALL provide telemetry and other auditing information relevant to the security mechanisms of the system.	All use cases.
R1.2.2	PALANTIR providers host SHALL only allow authenticated users to consume the services provided by the PALANTIR platform.	Use case 3.
R1.2.3	PALANTIR providers SHALL ensure the necessary network capacity and network resources necessary for the critical operations of the PALANTIR platform.	Use case 3.
R1.2.4	PALANTIR providers SHALL enable a secure platform for protection of infrastructure and data.	Use case 2.
R1.2.5	The PALANTIR-introduced security mechanisms SHOULD be transparent to the operation of vertical applications.	All use cases.
R1.2.6	Security mechanisms used in a complex cybersecurity eco-system SHALL be able to identify, distribute and allocate responsibilities between the ecosystem stakeholders under investigation.	Use case 3.

Document name:	Deliverable 2.3. Requirements & High-Level Design – Final Page: 21 of 9				21 of 91		
Reference:	1.0	Dissemination:	PU	Version:	1.0	Status:	Final



Req. ID	Requirement description	Origin of requirement						
R1.2.7	The PALANTIR eco-system SHALL be able to publish security KPI measuring the compliance of stakeholder with their Security Level Commitments.	All use cases.						
R1.2.8	Technologies used by PALANTIR SHOULD be trustable.	Technical Questionnaire: question 6. All use cases.						
R1.2.9	The PALANTIR system SHALL provide security mechanisms to ensure that user (and endpoints) data are securely processed and stored wherever it is processed or stored.	Technical Questionnaire: question 32. All use cases.						
R1.2.10	The PALANTIR platform SHOULD provide risk profiling and assessment for a set of input attack surfaces provided from the corresponding stakeholder.	All use cases.						
R1.2.11	The PALANTIR platform SHOULD support management capabilities for the vulnerabilities of the system under test.	All use cases.						
R1.2.12	The PALANTIR platform SHOULD provide coherent mitigation plans for corresponding threat and attack vectors.	All use cases.						
Group 1.3.: Secu	Group 1.3.: Secure Service Ecosystem requirements							
R1.3.1	The platform SHALL be able to instantiate security capabilities.	Description of Action.						
R1.3.2	The platform SHALL be able to configure security capabilities, whether already deployed or newly instantiated.	All use cases.						
R1.3.3	The platform SHALL provide a variety of SecaaS packages on the Catalogue.	Technical Questionnaire: question 9 and 11. All use cases.						
R1.3.4	The security capabilities SHALL provide the maximum feasible set of the expected (open) connectors so as to be handled similarly in the catalogue and interact in a similar manner with the orchestration tools.	Description of Action.						
R1.3.5	The security capabilities SHALL provide the privacy specifications that are shown to infrastructure administrators that ultimately deploy such services.	Description of Action.						
R1.3.6	The security capabilities SHALL implement the expected (open) Element Management System (EMS) hooks so to be configured by the platform.	Description of Action.						
R1.3.7	The security capabilities SHALL be uploaded to the catalogue as pre-packaged bundle(s). Any external dependency SHALL be	Description of Action.						

Document name:	ent name: Deliverable 2.3. Requirements & High-Level Design – Final				Page:	22 of 91	
Reference:	1.0	Dissemination:	PU	Version:	1.0	Status:	Final



Req. ID	Requirement description	Origin of requirement
	accordingly configured or setup before uploading packages to the Catalogue.	
R1.3.8	The security capabilities SHOULD be available in source form and publicly shared so as to allow reusing by others as well as logic auditing.	Description of Action. AB feedback #4.
R1.3.9	The platform SHOULD be able to monitor the deployed security capabilities and expose such data through programming interfaces for other internal components.	Technical Questionnaire: question 5.
R1.3.10	The platform SHALL be able to deploy security capabilities from the Catalogue to operate with a copy of network data (off-the-path traffic).	Technical Questionnaire: question 14.
R1.3.11	The platform MAY be able to deploy security capabilities from the Catalogue to operate with online network data (on-the-path traffic).	Technical Questionnaire: question 14.
R1.3.12	The platform SHALL deploy in cloud/hosted and edge SecaaS delivery modes.	Technical Questionnaire: question 7.
R1.3.13	The platform SHOULD deploy in lightweight SecaaS delivery mode with minimal computational resources.	Technical Questionnaire: question 7. Description of Action.
R1.3.14	The platform SHALL be able to retrieve the basic status for the security capabilities instantiated or available (in the Catalogue).	Description of Action.
R1.3.15	The platform SHOULD be able to decide whether to reuse existing security capabilities or if new ones have to be instantiated, according to the received policy specifications.	Description of Action.
R1.3.16	The platform SHOULD be able to control network configuration (e.g., via SDN) to manage and configure the network for the SecaaS operations.	Technical Questionnaire: question 7. All use cases.
R1.3.17	The platform SHOULD have additional storage to include security rules, metrics, logs, or configurations	Technical Questionnaire: question 30. All use cases.
R1.3.18	The platform SHOULD provide streaming of resource utilization data for billing in the Dashboard	All use cases.
R1.3.19	The platform SHOULD deliver adaptive filtering and traffic control capabilities.	End-user Questionnaire: question 28 and 34. Technical Questionnaire: question 9. All use cases.

Document name:	ne: Deliverable 2.3. Requirements & High-Level Design – Final Page: 23 of 91				23 of 91		
Reference:	1.0	Dissemination:	PU	Version:	1.0	Status:	Final



Req. ID	Requirement description	Origin of requirement		
R1.3.20	The platform SHOULD deliver port and	End-user Questionnaire: question 28. Technical Questionnaire:		
	service scanning capabilities.	question 9.		
		All use cases.		
R1.3.21	The platform SHOULD deliver remote attack detection capabilities.	Technical Questionnaire: question 9.		
	detection capacinities.	All use cases.		
	The plotform SHALL provide protection from	End-user Questionnaire: question 28 and 34.		
R1.3.22	The platform SHALL provide protection from data exfiltration attempts.	Technical Questionnaire: question 9.		
		All use cases.		
		End-user Questionnaire: question 28 and 34.		
R1.3.23	The platform SHOULD offer packet inspection capabilities.	Technical Questionnaire: question 9.		
		All use cases.		
R1.3.24	The platform SHOULD deliver intrusion	Technical Questionnaire: question 9.		
	detection and prevention capabilities.	All use cases.		
R1.3.25	The security capabilities MAY implement techniques such as exact data matching, structured data fingerprinting, statistical methods.	All use cases.		
R1.3.26	The platform SHOULD deliver additional security capabilities in function of specific use cases tasks.	All use cases.		
R1.3.27	The platform SHOULD provide SecaaS deployment with wireless network compatibility	Use case 3.		
R1.3.28	The platform SHOULD provide an interactive workflow to review risks, statistics, and security status of a SMEs.	All use cases.		
R1.3.29	The platform SHOULD prevent and react against Ransomware attacks	Technical Questionnaire: question 5.		
	agamst Nansomware attacks	All use cases.		
R1.3.30	The platform SHOULD provide network isolation for compromised systems.	End-user Questionnaire: question 28.		
	isolation for compromised systems.	All use cases.		
R1.3.31	The platform SHOULD provide a service	End-user Questionnaire: question 21.		
	supporting risk assessment framework	Technical Questionnaire: question 7.		

Document name:	name: Deliverable 2.3. Requirements & High-Level Design – Final Page: 24 of 91				24 of 91		
Reference:	1.0	Dissemination:	PU	Version:	1.0	Status:	Final



Req. ID	Requirement description	Origin of requirement
		All use cases.
R1.3.32	The platform SHOULD provide a mean to suggest adequate products to cope with specific security requirements (e.g., risk to be mitigated) and specificities of the customer infrastructure.	Description of Action.
R.1.3.33	The platform SHOULD provide a billing forecasting feature to assist the customer to evaluate cost/benefit ratio of responding to a security requirement.	Description of Action.
Group 1.4.: Th	reat Management and Sharing requirements	
R1.4.1	PALANTIR SHOULD deploy mechanisms for the periodic attestation of the platform and the running applications', services', and configurations' integrity.	End-user Questionnaire: question 27 and 35. Technical Questionnaire: questions 5 and 6. AB feedback #1.
R1.4.2	PALANTIR SHOULD recover from threats on the Security Capability Hosting Infrastructure.	End-user Questionnaire: question 35.
R1.4.3	The platform SHOULD be able to identify and isolate network segments, data or equipment at risk and enable automatic redundancy and (offline) data backup service to prevent corruption or loss of data. The risks are recognised complex reflected primarily in unexpected/unusual behaviour.	End-user Questionnaire: question 3, 17, 21, 22 and 28. Use case 1 and 2.
R1.4.4	The platform SHOULD be able to collect and analyse the status and health of the underlying infrastructure, including components at risk due to improper communication security (i.e., no or weak encryption), weak passwords, or irregular updates.	End-user Questionnaire: question 18, 19 and 26. All use cases.
R1.4.5	The platform SHOULD provide a solution to deliver an incidence response plan tailored to specific end-user.	End-user Questionnaire: question 32, 33 and 34. All use cases.
R1.4.6	The platform SHOULD provide an AI based solution to deliver services, and be shared across the plain field; however, the datasharing must ensure anonymity.	End-user Questionnaire: question 36 and 37. All use cases.
Group 1.5.: Hy	brid Threat Intelligence requirements	
R1.5.1	The platform SHALL be able to collect and analyse events from heterogeneous sources in near real time in order to detect security incidents.	Technical Questionnaire: question 12 and 14. All use cases.

Document name:	Deliverable 2.3. Requirements & High-Level Design – Final					Page:	25 of 91
Reference:	1.0	Dissemination:	PU	Version:	1.0	Status:	Final



Req. ID	Requirement description	Origin of requirement
R1.5.2	The platform SHALL be able to analyse and combine different modalities of data to detect anomalies in nearly real time.	Technical Questionnaire: question 13, 14 and 16. All use cases.
R1.5.3	The platform SHALL be able to automatically classify the type of anomaly/threat and to share the intelligence information in a standard format.	End-user Questionnaire: question 29. Technical Questionnaire: question 31. All use cases.
R1.5.4	The platform SHALL be able to analyse an attack report to produce an ordered set of suggested actions (e.g., xNFs configuration) to mitigate the attack.	Technical Questionnaire: question 19 and 20. All use cases.
R1.5.5	The platform SHOULD provide analytics able to detect the most common threat types (malware, MitM, volumetric attacks).	End-user Questionnaire: question 3. Technical Questionnaire: question 17.
R1.5.6	The platform SHOULD provide analytics able to detect phishing attacks.	End-user Questionnaire: question 3.
R1.5.7	The data involved in the analytics processes SHALL be anonymised.	End-user Questionnaire: question 36. Description of Action.
R1.5.8	The platform SHALL provide periodic retrain functionalities for its analytics components (e.g., on a monthly basis).	Technical Questionnaire: question 15. AB feedback #2 and AB feedback #3.
Group 2.1.: Scal	ability	
R2.1.1	The analytics of the platform SHOULD be able to scale with respect to the number of data sources, the volume, and the velocity of data streams.	Technical Questionnaire: question 13. Description of Action.
R2.1.2	The analytics components of the platform SHOULD be able to deal with the computational and memory limitations posed by large datasets.	Technical Questionnaire: question 13.
R2.1.3	The platform SHOULD be capable of accessing Terabytes of data.	Technical Questionnaire: question 13 and 34. Description of Action.
Group 2.2: Perfe	ormance	
R2.2.1	PALANTIR deploys various big data analytics frameworks that have demands in computational power. They SHALL be regularly evaluated during development, such that they are shown to be accurate with real-time data.	Description of Action.

Document name:	Deliverable 2.3. Requirements & High-Level Design – Final					Page:	26 of 91
Reference:	1.0	Dissemination:	PU	Version:	1.0	Status:	Final



Req. ID	Requirement description	Origin of requirement		
R2.2.2	PALANTIR SHOULD outperform existing conventional methods from potential competitors.	Description of Action.		
R2.2.3	The time to discover critical info & alerts in the security dashboard SHALL NOT exceed 1 minute.	Technical Questionnaire: question 16. Description of Action.		
R2.2.4	The time to deploy and configure a new security capability SHALL NOT exceed 30 seconds.	Description of Action.		
R2.2.5	The platform SHALL propose remediation actions that leads to the successful mitigation of propagating threats for at least 50% of the cases.	Description of Action.		
R2.2.6	The platform SHALL provide at least 5 different proactive mitigation measures transferred via the PALANTIR threat sharing mechanism for the automated mitigation of threats in other PoPs.	Description of Action.		
R2.2.7	The platform SHALL showcase a reduction of false positives and negatives of at least 15% compared to commercial solutions.	Description of Action.		
Group 2.3.: Seco	urity and Privacy			
R2.3.1	PALANTIR platform SHOULD respect data access policies.	Technical Questionnaire: question 21.		
	access poneres.	All use cases.		
R2.3.2	PALANTIR SHOULD be capable of managing different user profiles distinguishing between user roles.	All use cases.		
R2.3.3	PALANTIR, in accordance with privacy policies, SHOULD store privacy covered data in a protected way.	Technical Questionnaire: question 32. All use cases.		
R2.3.4	Access to protected data SHOULD be possible only to authorised operators.	All use cases.		
R2.3.5	The applications and technologies used in PALANTIR SHOULD respect all regulations concerning the ethical aspects, especially those related with data protection and privacy.	End-user Questionnaire: question 29. Technical Questionnaire: question 35. All use cases.		
R2.3.6	PALANTIR SHOULD cover with state-of-the-art technologies all the aforementioned security aspects.	All use cases.		
Group 2.4.: Reli	ability and Availability			
R2.4.1	PALANTIR SHALL have a high availability and reliability design, aligned with the	Technical Questionnaire: question 8.		

Document name:	Deliverable 2.3. Requirements & High-Level Design – Final					Page:	27 of 91
Reference:	1.0	Dissemination:	PU	Version:	1.0	Status:	Final



Req. ID	Requirement description	Origin of requirement								
	industry standard of 99% that can be monitored, measured, and audited.									
R2.4.2	In case of failures, measures SHOULD be taken in order to overcome these in short notice and additional measures for preventing their occurrence.	All use cases.								
Group 2.5.: Manageability and Flexibility										
R2.5.1	PALANTIR SHOULD be highly usable as well as flexible, even for users that are not considered experts.	All use cases.								
R2.5.2	The platform SHALL offer at least 5 SecaaS capabilities on the Catalogue	Description of Action.								
Group 2.6.: Mod	lularity									
R2.6.1	The PALANTIR architecture SHOULD follow a layered and modular approach.	All use cases. AB feedback #2								
R2.6.2	The PALANTIR modularity level SHOULD allow enough independence of all modules so as if any module needs to be replaced, this has no consequences to the other modules.	All use cases. AB feedback #2.								
Group 2.7.: Ope	nness and Extensibility									
R2.7.1	End users SHOULD be able to use PALANTIR from major operating systems (either to access PALANTIR or on the Information Technology system protected by PALANTIR).	All use cases.								
R2.7.2	The various components of PALANTIR SHOULD be interoperable with other services implementing common and open standards	End-user Questionnaire: question 29.								
R2.7.3	PALANTIR SHOULD follow industry best practices and be easy to use and extend by external parties for open-source components.	All use cases. AB feedback #4.								
R2.7.4	PALANTIR SHOULD provide programming interfaces for application developers to gather real-time and historic data.	All use cases.								
R2.7.5	PALANTIR SHOULD reuse existing open- source software and tools, where it is appropriate and possible according to the license.	All use cases. AB feedback #4.								
R2.7.6	The architecture of PALANTIR SHALL be open, extensible, providing ability to add new functional components.	End-user Questionnaire: question 29. Description of Action.								

Document name:	Deliverable 2.3. Requirements & High-Level Design – Final					Page:	28 of 91
Reference:	1.0	Dissemination:	PU	Version:	1.0	Status:	Final



3. PALANTIR Architecture

The architecture design of PALANTIR follows a scenario-based approach. The use case scenarios are the starting point for defining the system's components and their interfaces. Scenario identification and description takes place at the first phase of the methodology (the user requirements phase) and its conclusion drives a clear definition of the system's goals, actors, and requirements, which in turn drives the development of the project and the final demonstrations. In such approaches, it is of high importance that a use case scenario should be well-defined and complete in order to cope with all the necessary information to allow the extraction of concrete end users' goals and requirements that affects the whole lifecycle of the project. The aim of this section is to provide a mapping between the requirements defined and the components of the PALANTIR framework.

The logical and functional views of the PALANTIR architecture are based on the mapping between the requirements (internal and external) and the desired functionalities that the conceptual-based building blocks of PALANTIR should have in order to provide the necessary functionality. This approach enables the logical connection between the various architectural models and the requirements elicited through the conceptual foundation of the project. When a requirement is associated to a key component or subsystem of PALANTIR architecture, it is also linked to all the structures where the key component coexists (component, module, and/or interface). Furthermore, it can be connected in a transparent way increasing thus the effectiveness of the architecture and the development steps that follow. The most important relationships are captured in the beginning of a design project, but as the architecture is realised, new requirements or updates on the existing ones can be transformed into new or enhanced versions of the PALANTIR components, increasing thus the manageability of the PALANTIR architecture.

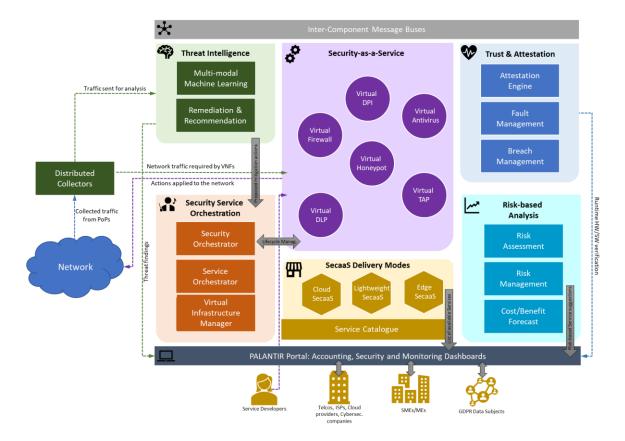


Figure 5: Conceptual PALANTIR solution

Document name:	Deliverable 2.3. Requirements & High-Level Design – Final					Page:	29 of 91
Reference:	1.0	Dissemination:	PU	Version:	1.0	Status:	Final



The conceptual architectural view of PALANTIR is presented in Figure 5, which is an evolution from the architecture diagram from the Description of Action. Figure 5 illustrates the different concepts used and how they logically fit together in the PALANTIR solution. However, a complete overview of the component inter-communication is presented in Figure 6, where all the logical connections between the main components are defined.

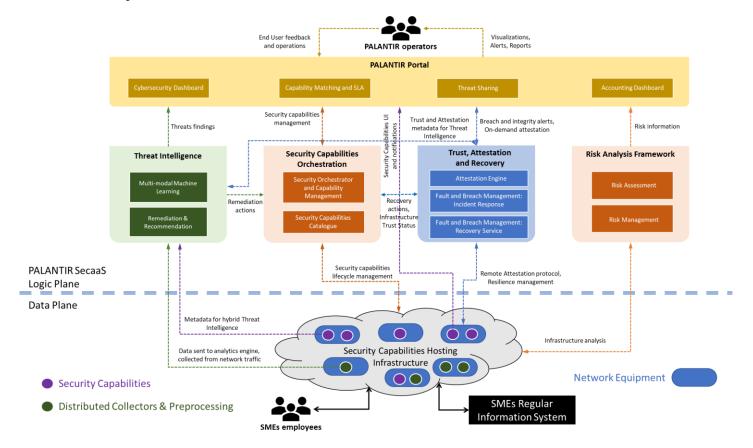


Figure 6: High level PALANTIR architecture

Each component is detailed below and the requirements, which are of critical importance to the component, are listed in their subsection. In addition to those specific requirements, each component is highly likely to have to fulfil the non-functional requirements (groups 2.1.: Scalability, 2.2.: Performance, 2.3.: Security and Privacy, 2.4.: Reliability and Availability, 2.5.: Manageability and Flexibility, 2.6.: Modularity and 2.7.: Openness and Extensibility) as well as the generic functional requirements listed in Table 3.

Req. ID Requirement description Origin of requirement The platform **SHOULD** implement R1.1.4 communication between **PALANTIR** Description of Action. components with a lightweight message queue PALANTIR-introduced R1.2.5 mechanisms SHOULD be transparent to the All use cases. operation of vertical applications. Technical Questionnaire: Technologies used by PALANTIR SHOULD question 6. R1.2.8 be trustable. All use cases.

Table 3: Generic requirements related to most components

Document name:	Deliverable 2.3. Requirements & High-Level Design – Final					Page:	30 of 91
Reference:	1.0	Dissemination:	PU	Version:	1.0	Status:	Final



Req. ID	Requirement description	Origin of requirement
R1.2.9	The PALANTIR system SHALL provide security mechanisms to ensure that user (and endpoints) data are securely processed and stored wherever it is processed or stored.	Technical Questionnaire: question 32. All use cases.

3.1. PALANTIR Components

3.1.1. Security Capabilities Hosting Infrastructure (SCHI)

This section presents an abstract overview of the available infrastructure that is used to host the PALANTIR components and their services. Figure 7 illustrates the process of collecting data (metrics, alerts, and traffic data) for PALANTIR clients. Clients may use cloud-hosted PALANTIR services or host some of the components in their premises.

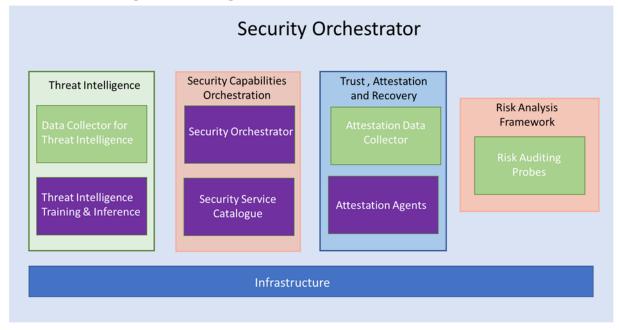


Figure 7: Logical view of the PALANTIR infrastructure

Each component of the Security Capabilities Hosting Infrastructure serves as the virtual/physical agent entity that collects or processes data for the upper layer PALANTIR components.

Table 4: Requirements related to the Security Capabilities Hosting Infrastructure component

Req. ID	Requirement description	Origin of requirement
R1.2.1	PALANTIR providers host SHALL provide telemetry and other auditing information relevant to the security mechanisms of the system.	All use cases.
R1.2.2	PALANTIR providers host SHALL only allow authenticated users to consume the services provided by the PALANTIR platform.	Use case 3.
R1.2.3	PALANTIR providers SHALL ensure the necessary network capacity and network resources necessary for the critical operations of the PALANTIR platform.	Use case 3.

Document name:	Deliverable 2.3. Requirements & High-Level Design – Final					Page:	31 of 91
Reference:	1.0	Dissemination:	PU	Version:	1.0	Status:	Final



Req. ID	Requirement description	Origin of requirement
R1.2.4	PALANTIR providers SHALL enable a secure platform for protection of infrastructure and data.	Use case 2.
R1.3.10	The platform SHALL be able to deploy security capabilities from the Catalogue to operate with a copy of network data (off-the-path traffic).	Technical Questionnaire: question 14.
R1.3.11	The platform MAY be able to deploy security capabilities from the Catalogue to operate with online network data (on-the-path traffic).	Technical Questionnaire: question 14.
R1.3.12	The platform SHALL deploy in cloud/hosted and edge SecaaS delivery modes.	Technical Questionnaire: question 7.
R1.3.13	The platform SHOULD deploy in lightweight SecaaS delivery mode with minimal computational resources.	Technical Questionnaire: question 7. Description of Action.
R1.3.16	The platform SHOULD be able to control network configuration (e.g., via SDN) to manage and configure the network for the SecaaS operations.	Technical Questionnaire: question 7. All use cases.

3.1.2. Security Capabilities

The PALANTIR platform offers the provision of Security-as-a-Service solutions for SME/MEs with minimum resources and critical requirements. SecaaS is a new paradigm created by the Cloud Security Alliance in 2011 [2], which proposes that the security can be offered as a service. This paradigm was born from the need that appeared due to the recent tendency of cyberattacks, which compromise and impactthe cybersecurity of people, companies, institutions, and countries.

The Security-as-a-Service component consists of the deployment of security services on-demand, with personalised characteristics associated with the client. The **SecaaS capabilities** can be deployed into **Virtualised Network Functions (VNFs)**, or more generally speaking, into any sort of Network Functions (xNFs), such as Container-based Network Functions (CNFs). These consist of one or more virtual machines / containers running different software and processes. The **Security Capabilities** can also be implemented as a set of security configurations depending on the capability being implemented and the hosting platform's features.

3.1.2.1. Subcomponents

The SecaaS component is composed of some subcomponents, which belong to the aforementioned technology. In this sense, this solution is based on the ETSI GS NFV-SEC 013 specification [3], where different subcomponents are added to the initial architecture proposed for the NFV technology. The subcomponent architecture – and their interaction with other PALANTIR components – is presented in Figure 8 in more detail using the work performed during the first implementation and integration phase.

Document name:	Deliverable 2.3. Requirements & High-Level Design – Final					Page:	32 of 91
Reference:	1.0	Dissemination:	PU	Version:	1.0	Status:	Final



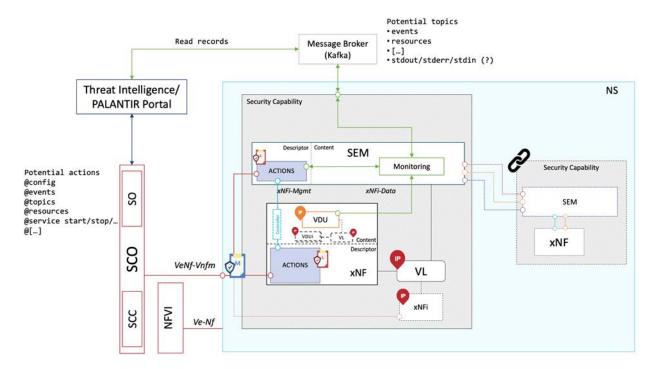


Figure 8: The SecaaS component architecture

- Virtual Deployment Unit (VDU) is the smallest component which includes the security service implemented. In this context, one or more VDUs can be chained and connected by a Virtual Link (VL), which manages the internal connectivity of the SecaaS capability. In the declaration, the developer must include the possible actions that can be performed into the VDU, which shall be executed by the Security Capabilities Orchestration (SCO) as a petition of other PALANTIR components, such as the PALANTIR Portal or the Remediation & Recommendation module operating in the Threat Intelligence component.
- Security Element Manager (SEM) acts as an intermediary between the SecaaS capabilities and the rest of the PALANTIR infrastructure. Mainly, the SEM exposes the data collected in the VDUs with the monitoring features, and events created by the SecaaS capabilities for the Threat Intelligence and other interested components of the PALANTIR platform. Besides, it is responsible for managing the SecaaS capabilities lifecycle and security configurations through the communication with the SCO component. At last, each SecaaS capability implements a given SecaaS-specific SEM.
- SecaaS capabilities are responsible for the SME/ME protection, and they can be implemented under different deployment strategies called SecaaS delivery modes, which are use-case specific. The platform deploys capabilities, such as traffic filtering (e.g., firewall), traffic analysis (e.g., an Intrusion Detection and Prevention System IDPS), and additional features, such as Security Configurations and Machine Learning abilities. Each SecaaS capability is mapped with a xNF and could be composed with one or more VDUs.
- **Network Services (NS)** is the wrapper to deploy the SecaaS capabilities with the Security Capabilities Orchestration. This element includes the declaration of the xNF that composes the SecaaS capabilities.
- Network Function Virtualised Infrastructure (NFVI) contains the underlying components of the infrastructure, which are used to host the SecaaS capabilities. It exposes the available resources as virtualised resources to SecaaS capabilities.

Document name:	Deliverable 2.3. Requirements & High-Level Design – Final					Page:	33 of 91
Reference:	1.0	Dissemination:	PU	Version:	1.0	Status:	Final



Table 5: Requirements related to the Security Capabilities component

Req. ID	Requirement description	Origin of requirement
R1.3.1	The platform SHALL be able to instantiate security capabilities.	Description of Action.
R1.3.2	The platform SHALL be able to configure security capabilities, whether already deployed or newly instantiated.	All use cases.
R1.3.3	The platform SHALL provide a variety of SecaaS packages on the Catalogue.	Technical Questionnaire: question 9 and 11.
	because packages on the Catalogue.	All use cases.
R1.3.4	The security capabilities SHALL provide the maximum feasible set of the expected (open) connectors so as to be handled similarly in the catalogue and interact in a similar manner with the orchestration tools.	Description of Action.
R1.3.5	The security capabilities SHALL provide the privacy specifications that are shown to infrastructure administrators that ultimately deploy such services.	Description of Action.
R1.3.6	The security capabilities SHALL implement the expected (open) Element Management System (EMS) hooks so to be configured by the platform.	Description of Action.
R1.3.7	The security capabilities SHALL be uploaded to the catalogue as pre-packaged bundle(s). Any external dependency SHALL be provided before uploading packages to the Catalogue.	Description of Action.
R1.3.8	The security capabilities SHOULD be available in source form and publicly shared so as to allow reusing by others as well as logic auditing.	Description of Action. AB feedback #4.
R1.3.14	The platform SHALL be able to retrieve the basic status for the security capabilities instantiated or available (in the Catalogue).	Description of Action.
R1.3.19	The platform SHOULD deliver adaptive filtering and traffic control capabilities.	End-user Questionnaire: question 28 and 34. Technical Questionnaire: question 9. All use cases.
R1.3.20	The platform SHOULD deliver port and service scanning capabilities.	End-user Questionnaire: question 28. Technical Questionnaire: question 9. All use cases.
R1.3.21	The platform SHOULD deliver remote attack detection capabilities.	Technical Questionnaire: question 9.

Document name:	Deliverable 2.3. Requirements & High-Level Design – Final					Page:	34 of 91
Reference:	1.0	Dissemination:	PU	Version:	1.0	Status:	Final



Req. ID	Requirement description	Origin of requirement		
		All use cases.		
	TI 1 (C CHAIL : 1 () C	End-user Questionnaire: question 28 and 34.		
R1.3.22	The platform SHALL provide protection from data exfiltration attempts.	Technical Questionnaire: question 9.		
		All use cases.		
		End-user Questionnaire: question 28 and 34.		
R1.3.23	The platform SHOULD offer packet inspection capabilities.	Technical Questionnaire: question 9.		
		All use cases.		
R1.3.24	The platform SHOULD deliver intrusion	Technical Questionnaire: question 9.		
	detection and prevention capabilities.	All use cases.		
R1.3.25	The security capabilities MAY implement techniques such as exact data matching, structured data fingerprinting, statistical methods.	All use cases.		
R1.3.26	The platform SHOULD deliver additional security capabilities in function of specific use cases tasks.	All use cases.		

3.1.3. Security Capabilities Orchestration (SCO)

In the PALANTIR platform, the **Security Capabilities Orchestration** component oversees the overall management of the security capabilities (i.e., security network services, policies, configurations, and similar features), considering their deployment and reconfiguration, as well as part of their monitoring. Specifically, it oversees:

- The interaction of the Security Orchestrator (SO) with the NFV Management and Orchestration (MANO) related to the SecaaS services registered in the Security Capabilities Catalogue (SCC): the onboarding of such packages, their instantiation/deployment and configuration in a given infrastructure (VIM), depending on the deployment mode (cloud, lightweight, edge).
- The enforcement of the security policies and configuration provided as an output of threat mitigation recommendations or as result of attestation reports. At this layer, reconfiguration takes place on specific services running inside the SecaaS instances.
- The monitoring of general or custom metrics on the SC instances and the NFVI environment, such as the VIM or partial data from the SCHI, such as its total availability of resources. Besides the monitoring, it permits the generation of alerts based that relate to specific metrics and thresholds; so, any registered legitimate condition that operates on a metric hitting a specific threshold can be reported, potentially used to display and/or enforce logic in upper layers.
- The interaction with other PALANTIR components and the required retrieval, adaptation, and aggregation of any data to be used by such other components (e.g., for monitoring or attestation purposes).

The SCO leverages 3rd party tools for the management of the NFVI infrastructure (VIM), on the orchestration of xNFs (NFV MANO). Such tools are integrated with this component yet, since alien to PALANTIR, these cannot be considered part of SCO and are thus not bundled with it.

Figure 9 depicts the architecture for SCO and its interactions with components both within the PALANTIR platform and in the NFVI environment.

Document name:	Deliverable 2.3. Requirements & High-Level Design – Final					Page:	35 of 91
Reference:	1.0	Dissemination:	PU	Version:	1.0	Status:	Final



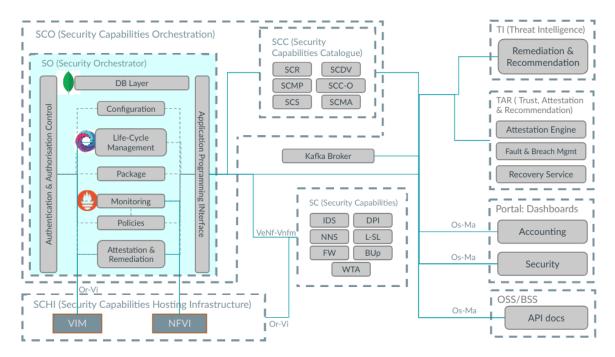


Figure 9: Modules within the SCO and relation between it and other components

For the SCO component to perform the coordination of such capabilities, the onboarding, instantiation, and configuration (as well as performance) perspectives have to be considered, in a different level, by its two subcomponents: SO and SCC. All of this allows SCO to act as the entry point from the capabilities' operational side and to provide part of the monitoring on the capabilities.

On the one hand, the SCC subcomponent hosts the set of security capabilities to be used. The SCC stores the base packages for the Security Capabilities in a trusted way, and keeps their security and privacy specifications, billing information and other required metadata. Packages are essentially functional and include all necessary security metadata about Security Capabilities as well as privacy descriptors (also including deployment details). These capabilities are, in turn, packaged as images, such as images for containers or Virtual Machines (VMs). If a security capability needs not include such an image, the package includes pieces of logic or parameters, such as SDN flows or P4 programs [20], to be sent to active network elements through secure interfaces. The SCC is searchable and can be accessed by the Risk Analysis Framework component to identify the proper Security Capabilities and by correlating with the outcome of the analysis. The SCC also interfaces with the security and the accounting dashboard to leverage a User Interface that enacts the deployment of security capabilities to deploy capabilities or have a brief inspection of the overall deployment.

On the other hand, the SO subcomponent obtains the service packages along with user-inserted metadata, to later instantiate and configure the desired capabilities. Basic instructions of which security services or capabilities to deploy are provided to the SO by the SCC, and basic deployment status information is provided by the orchestrator. The modules that form part of SO are listed below:

- *Configuration*: an ancillary, supporting module that is to provide the overview of all SCO/SO configuration from a single endpoint. Optionally, if configuration transitions towards persistent in the SCO/SO database, it could allow modifying some parameters on-the-fly.
- Packages: onboards the xNFs and NSs provided by the developers, so as to register these into
 the NFVO. It expects also to leverage metadata provided by the developer along with the
 packaged services in the SSC. This kind of operations are then expected to be communicated to
 the TAR/AE, similarly to the deployment of SCs, in order to take reference measurements from
 the packages.
- *Metrics*: general and custom metrics, such as performance-related information, can be retrieved from specific SC instances (such as CPU load, RAM consumption, number of instances of

Document name:	Deliverable 2.3. Requirements & High-Level Design – Final					Page:	36 of 91
Reference:	1.0	Dissemination:	PU	Version:	1.0	Status:	Final



- deployed services) or from the SCHI or the NFVI environment. Such collection of usage metrics is useful for decision-making, such as for the selection of specific SCs to be applied for remediation, or to display information, e.g., related to billing or Service-Level Agreement.
- Life-Cycle Management: makes it possible to instantiate and configure the instances of the SC that are running in the SecaaS environment. Some abstraction of the underlying layers takes place here, to simplify usage from other components. Performance considerations are expected to be applied to some extent, e.g., to minimise time for service instantiation ETSI NFV-SEC013 [3]. Operations carried out within this module are communicated to other components and subcomponents, such as TAR/AE that attests newly registered nodes.
- *Policies*: based on the metrics module, and subject to the operator's request (regarding on which metric should be monitored to compare against a given threshold for a specific period of time), programmable alarms and actions can be triggered to pre-defined endpoints, such as webhooks. This can be used as well for decision-making in a reactive manner.
- Attestation & Remediation: an AE plugin that manages the obtention of infrastructure-related reference measurements for the SCs. Such data is persisted and provided to the TAR/AE subcomponent.

Besides the modules indicated above, the SCO/SO features an externally facing *Application Programming Interface* that exposes all required functionalities to the rest of the PALANTIR components and subcomponents, as well as interacting with the *Authentication & Authorisation Controls* as necessary. Finally, an internal *Database Layer* persists all data for the subcomponent.

Table 6: Requirements related to the Security Capabilities Orchestration component

Req. ID	Requirement description	Origin of requirement			
R1.2.6	Security mechanisms used in a complex cybersecurity eco-system SHALL be able to identify, distribute and allocate responsibilities between the ecosystem stakeholders under investigation.	Use case 3.			
R1.3.1	The platform SHALL be able to instantiate security capabilities.	Description of Action.			
R1.3.2	The platform SHALL be able to configure security capabilities, whether already deployed or newly instantiated.	All use cases.			
R1.3.3	The platform SHALL provide a variety of SecaaS packages on the Catalogue.	Technical Questionnaire: question 9 and 11. All use cases.			
R1.3.7	The security capabilities SHALL be uploaded to the catalogue as pre-packaged bundle(s). Any external dependency SHALL be accordingly configured or setup before uploading packages to the Catalogue.	Description of Action.			
R1.3.9	The platform SHOULD be able to monitor the deployed security capabilities and expose such data through programming interfaces for other internal components.	Technical Questionnaire: question 5.			
R1.3.10	The platform SHALL be able to deploy security capabilities from the Catalogue to operate with a copy of network data (off-the-path traffic).	Technical Questionnaire: question 14.			
Document name:	Deliverable 2.3. Requirements & High-Level Design -	- Final Page: 37 of 91			

Reference:

1.0

Dissemination:

ΡU

Status:

Version:

Final



Req. ID	Requirement description	Origin of requirement
R1.3.11	The platform MAY be able to deploy security capabilities from the Catalogue to operate with online network data (on-the-path traffic).	Technical Questionnaire: question 14.
R1.3.14	The platform SHALL be able to retrieve the basic status for the security capabilities instantiated or available (in the Catalogue).	Description of Action.
R1.3.15	The platform SHOULD be able to decide whether to reuse existing security capabilities or if new ones have to be instantiated, according to the received policy specifications.	Description of Action.
R1.3.16	The platform SHOULD be able to control network configuration (e.g., via SDN) to manage and configure the network for the SecaaS operations.	Technical Questionnaire: question 7. All use cases.
R1.4.1	PALANTIR SHOULD deploy mechanisms for the periodic attestation of the platform and the running applications', services' and configurations' integrity.	End-user Questionnaire: question 27 and 35. Technical Questionnaire: questions 5 and 6. AB feedback #1.

3.1.4. Threat Intelligence (TI)

The Threat Intelligence component complements the protection provided by the SecaaS capabilities with advanced analytics mechanisms based on Machine Learning and Deep Learning to detect cybersecurity threats and provide intelligible suggestion to address them.

This component is divided into three modules:

- Distributed Collectors.
- Multi-Modal Machine Learning.
- Remediation & Recommendation.

The **Distributed Collectors** are in charge of collecting network data from heterogeneous sources ranging from the physical infrastructure (e.g., routers, switches, and compute clusters) up to the virtualised security services running on top of it. Input data comes in different formats (e.g., network flow data, events, and logs) and needs to be efficiently collected by a set of agents, pre-processed and anonymised in real-time in a format suitable for the ingestion by the Multimodal Machine Learning module. In addition, the data is stored in a distributed file system.

The **Multi-Modal Machine Learning** module is responsible for the implementation of Anomaly Detection methods based on Machine Learning (ML) and Deep Learning (DL) techniques. Different modalities of data coming from different sources (e.g., traffic flows information, network topologies and logs) are combined into a unified representation scheme, i.e., a Knowledge Graph, which allows applying feature extraction methods to automatically select the most important features from the data and adopting advanced ML/DL techniques to detect complex cyber-attacks. Once anomalies are detected, a further step is taken to classify the specific network threat. Finally, by adopting a hybrid approach, these novel analytics-based methods are simultaneously combined with more traditional signature-based intrusion detection systems (deployed as SecaaS). The outcomes of the different methods are aggregated and reported to the Remediation & Recommendation module.

The **Remediation & Recommendation** module is in charge of defining mitigation recommendations based on the results of the previous module. The outcome of this module is the generation of a set of high-level policies to address a specific network security threat which are then translated to a set of

Document name:	Deliverable 2.3. Requirements & High-Level Design – Final						38 of 91
Reference:	1.0	Dissemination:	PU	Version:	1.0	Status:	Final



medium-level policies (i.e., a set of security requirements) to configure the appropriate xNFs together with their suggested order of deployment. The generated medium-level policies undergo a conflict analysis against inconsistencies or non-enforceable policies and a report is provided either to an administrator or to an automatic system to solve them.

Table 7: Requirements related to the Threat Intelligence component

Req. ID	Requirement description	Origin of requirement
R1.1.3	The platform SHALL provide near-real-time (NRT) data processing functionalities.	Technical Questionnaire: question 16.
		Description of Action.
R1.3.29	The platform SHOULD prevent and react against Ransomware attacks	Technical Questionnaire: question 5.
	against Ransoniware actuers	All use cases.
R1.4.6	The platform SHOULD provide an AI based solution to deliver services, and be shared across the plain field; however, the datasharing must ensure anonymity.	End-user Questionnaire: question 36 and 37. All use cases.
R1.5.1	The platform SHALL be able to collect and analyse events from heterogeneous sources in near real time in order to detect security incidents	Technical Questionnaire: question 12 and 14. All use cases.
R1.5.2	The platform SHALL be able to analyse and combine different modalities of data to detect anomalies in nearly real time	Technical Questionnaire: question 13, 14 and 16. All use cases.
R1.5.3	The platform SHALL be able to automatically classify the type of anomaly/threat and to share the intelligence information in a standard format	End-user Questionnaire: question 29. Technical Questionnaire: question 31. All use cases.
R1.5.4	The platform SHALL be able to analyse an attack report to produce an ordered set of suggested actions (e.g., xNFs configuration) to mitigate the attack	Technical Questionnaire: question 19 and 20. All use cases.
R1.5.5	The platform SHOULD provide analytics able to detect the most common threat types (malware, MitM, volumetric attacks).	End-user Questionnaire: question 3. Technical Questionnaire: question 17.
R1.5.6	The platform SHOULD provide analytics able to detect phishing attacks.	End-user Questionnaire: question 3.
R1.5.7	The data involved in the analytics processes SHALL be anonymised.	End-user Questionnaire: question 36. Description of Action.
R1.5.8	The platform SHALL provide periodic retrain functionalities for its analytics components (e.g., on a monthly basis).	Technical Questionnaire: question 15. AB feedback #2 and AB feedback #3.

Document name:	Deliverable 2.3. Requirements & High-Level Design – Final					Page:	39 of 91
Reference:	1.0	Dissemination:	PU	Version:	1.0	Status:	Final



3.1.5. Trust, Attestation and Recovery (TAR)

The Trust, Attestation and Recovery component is responsible for continuously monitoring the PALANTIR's Security Capability Hosting Infrastructure to detect signs of attacks or erroneous behaviour. The TAR is also leveraged by the Security Capabilities Orchestration to ensure no untrusted node or capability is used to enforce the PALANTIR SecaaS solution. Upon detection of an issue, the TAR orchestrates its recovery, for example by requesting isolation of a node, or termination of a capability. Figure 10 illustrates the subcomponents of TAR and its interaction with other components of PALANTIR.

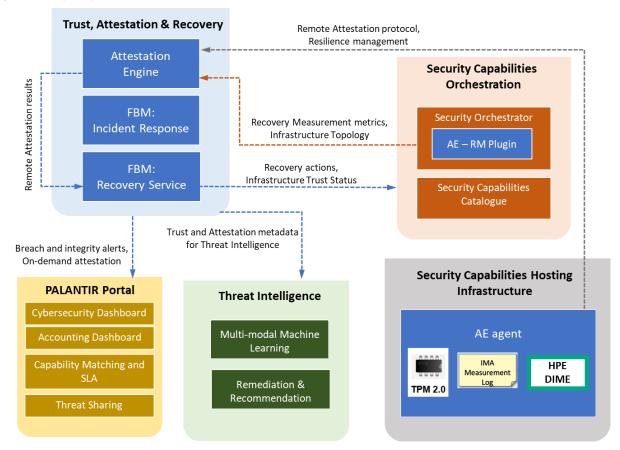


Figure 10: TAR subcomponents and interactions with other PALANTIR components

3.1.5.1. Subcomponents

The TAR achieves its role in the PALANTIR architecture through three subcomponents, each implementing specific functions:

• The **Attestation Engine** (**AE**) monitors SCHI by leveraging the Trusted Computing paradigm and extending it with runtime verification. Trusted Computing is the security paradigm, promoted by the Trusted Computing Group (TCG) [4] that builds on Roots of Trust (RoT) to protect critical data (e.g., cryptographic keys, secrets) and to detect subversion of the hardware, firmware, software, or configurations.

In Trusted Computing, any firmware or software component is responsible for measuring any code or data that is security critical and to record the measurement in a RoT. This recursive architecture stops at the initial boot vector of a platform and the RoT, which together are called the Trusted Computing Base: the minimal set for component that are inherently trusted because their misbehaviour cannot be detected (i.e., they are not measured before being used). When the TAR wants to verify the integrity of a platform, the RoT is queried to securely retrieve the list of measurements recorded since boot through the Attestation Agent hosted in SCHI. Then the TAR compares this list of measurements with the expected software and configuration of the

Document name:	Deliverable 2.3. Requirements & High-Level Design – Final					Page:	40 of 91
Reference:	1.0	Dissemination:	PU	Version:	1.0	Status:	Final



platform: an incorrect, missing, or additional measurement evidences an unexpected security posture of the platform: this protocol is called remote attestation. The expected baseline set of measurements are generated by a Reference Measurement plugin that is deployed in the SCO. This trust and attestation solution can be implemented using a Trusted Platform Module (TPM) [5] as the RoT, leveraging the Measured Boot feature of UEFI [6] and the Grub2 bootloader [7], and the Linux Integrity Measurement Architecture [8] on the platforms of the SCHI.

While Trusted Computing mainly focuses on boot- and load-time measurement, coupled with periodic remote attestation, PALANTIR also supports runtime verification. The TAR leverages the memory inspection capability of the platform, when present, to detect any unexpected change of code or data already loaded in memory.

Finally, the TAR verifies the hardware of the platforms by ensuring that their components have not been changed since manufacture – unless an authorised hardware modification happened. While such verification can be done through manual inspection of the platforms, the TAR automates such verification by leveraging emerging technologies in that field, such as TCG Platform Certificates [9] or the DMTF (formerly known as the Distributed Management Task Force) Security Protocol and Data Model (SPDM) [10].

• The Fault and Breach Management (FBM) integrates and connects the PALANTIR's Security Information and Event Management (SIEM) with an available mitigation service by delivering an Incidence Response (IR) engine. Security incidents often expose critical security vulnerabilities that security operators have to address [11]. While SIEM helps to detect suspicious activity or behaviour of the system (threats/attacks/faults) the aim of IR is to identify an attack, contain the damage, and eradicate the root cause of the incident, by triggering mitigation policies (e.g., blocking the source, isolating the exposed part of the infrastructure) and delivering a baseline to implement policy changes to prevent future incidents. Namely, a cyber incident occurs mainly unannounced and abrupt, thus, responding to it quickly reduces losses, restores processes and services, and mitigates exploited vulnerabilities [12]. Thus, IR takes place under considerable time pressure in a dynamic and rapidly changing organizational environment with high levels of information load, information diversity and task uncertainty [13].

Overall, IR requires command, control and coordination of diverse people, processes, and technologies to develop situation awareness of the threat and incident environment within a rapidly evolving organizational context. However, Information Technology (IT) support is often seen a cost-centre rather than revenue generator. As a result, organizations often focus on the operational objective of IT continuity instead of defending the information resources [14]. The organizations most often invest into a metaphorical "shield", a SIEM which consists of: formal controls (e.g., risk management, policy, and procedures), informal controls (e.g. training), technological controls (e.g., firewalls, intrusion detection systems, anti-virus software, layers of encryption), physical controls, administrative controls (e.g. ISO/EIC 27001 [32], NIST 800–53 [33]) and regulatory frameworks (e.g. GDPR, PCI-DSS [31], SOX [29], HIPAA [30]). Since occasionally this "shield" may fail, the role of IR is to restore the integrity of the "shield" by detecting the occurrence of an incident, containing its impact as much as possible, and eradicating the threat from the organization [15]. Due, primarily, to resourcing constraints, incident response teams in micro, small to medium sized organizations tend to be created in an ad hoc and reactive manner, at the time the incident is detected, from non-dedicated employees with some computer skills [16]. Large and well-resourced organization, on the other hand, particularly in the finance, telecommunications and defence sectors are likely to have a Security Operations Center (SOC) for continuous monitoring, analysis, and response to security incidents across a large attack surface (networks and systems, servers and databases, network and wireless access points) [17]. However, for these actions to be effective, organizations need significant Situation Awareness of the threat environment as well as the attack surface (organizational assets and operations).

PALANTIR adopts the linear and plan-driven process models to deliver a semi-automatic IR model [18], especially designed to mitigate the capital expenditures (CAPEX) as the main

Document name:	Deliverable 2.3. Requirements & High-Level Design – Final					Page:	41 of 91
Reference:	1.0	Dissemination:	PU	Version:	1.0	Status:	Final



constraint of adapting effective IR strategies in highly dynamic and dense socio-technical environments [19]; with situational awareness as the main complexity in both large industry and SME/ME environments. It consists of sequential stages. In the first stage, **Prepare**, the security operators (or SOC teams) prepare the target environment by building the requisite technological toolkits, response processes, and governance structures (e.g., policies, accountability). To mitigate the CAPEX PALANTIR provides the Risk Analysis Framework, which exploits similarity of business and already reported threats (threat sharing mechanism) to: i) personalise the process for the targeted entity and ii) minimise the cost of the process specifically when targeting SMEs/MEs. Once an incident is detected by PALANTIR's Security Orchestration components (second stage, **Identify**), the PALANTIR's IR platform automatically triggers a policy, predefined in stage 1, to contain the incident from causing further impact to the organization. To deliver the platform, PALANTIR adopts the concept of Decision Support Systems (DSS) and existing open-source frameworks such as: TheHive [24], MIG [25], AlienVault [26], Cyphon [27], and SIFT [28]. In the case of high severity incidents, this step may involve taking mission critical systems offline. Since, in stage 3, Eradication, the IR team identifies and removes the root cause of the incident (e.g., malware in organizational networks and systems), the DSS must implement a messaging system to alert the targeted stakeholders (i.e., admin, operator, owner, etc.) and provide a means to analyse and 'visualise' the incident. After the threat or incident was completely handled, the IR engine must allow the IR teams to restore IT services to their routine operations in stage 4, **Recovery**. Finally, in stage 5, **Follow** up, the IR teams can reflect on the incident handling experience where 'lessons learned' are incorporated into standard operating procedures. The IR teams can also exploit the threat sharing process to improve policies by exploiting successful policies already deployed in production environments and also to contribute with their solutions and strategies.

• The **Recovery Service** is the second subcomponent of the Fault & Breach Management. It ensures the resilience of the SCHI by orchestrating the recovery actions required once a platform, or capability, becomes untrusted or when a fault or breach is detected. The recovery strategies are manifold and diverse in their nature: a platform can be rebooted or isolated by rerouting the network traffic around it, a Security Capability can be implemented using a different solution or re-configured, etc. Such scope of recovery actions requires a flexible way of selecting the desired recovery strategy for each situation, by using configurable playbooks for example.

Table 8: Requirements related to the Trust, Attestation and Recovery component

	·	
Req. ID	Requirement description	Origin of requirement
R1.3.30	The platform SHOULD provide network isolation for compromised systems.	End-user Questionnaire: question 28. All use cases.
R1.4.1	PALANTIR SHOULD deploy mechanisms for the periodic attestation of the platform and the running applications', services', and configurations' integrity.	End-user Questionnaire: question 27 and 35. Technical Questionnaire: questions 5 and 6. AB feedback #1.
R1.4.2	PALANTIR SHOULD recover from threats on the Security Capability Hosting Infrastructure.	End-user Questionnaire: question 35.
R1.4.3	The platform SHOULD be able to identify and isolate network segments, data or equipment at risk and enable automatic redundancy and (offline) data backup service to prevent corruption or loss of data. The risks are	End-user Questionnaire: question 3, 17, 21, 22 and 28. Use case 1 and 2.

Document name:	Deliverable 2.3. Requirements & High-Level Design – Final					Page:	42 of 91
Reference:	1.0	Dissemination:	PU	Version:	1.0	Status:	Final



Req. ID	Requirement description	Origin of requirement
	recognised complex reflected primarily in unexpected/unusual behaviour.	
R1.4.4	The platform SHOULD be able to collect and analyse the status and health of the underlying infrastructure, including components at risk due to improper communication security (i.e., no or weak encryption), weak passwords, or irregular updates.	End-user Questionnaire: question 18, 19 and 26. All use cases.

3.1.6. Risk Analysis Framework (RAF)

PALANTIR provides a risk-based assessment similar to the ENISA SME framework [23], which allows the client to know the risks associated with its information systems, network, components, architecture, etc. In this sense, a risk assessment approach needs to be selected and established in order to find, design, develop and deploy the required mechanisms that allow PALANTIR to perform arisk-based analysis. The approach is described in detail in D2.4.

In this document, a set of requirements is defined for the RAF of PALANTIR. This set of requirements is based upon the use cases and is abstracted to address the PALANTIR architecture in a holistic manner. Specific use case requirements per scenario and test bed are defined in detail in D2.4.

Origin of requirement Req. ID Requirement description The PALANTIR eco-system SHALL be able to publish security KPI measuring the R1.2.7 All use cases. compliance of stakeholder with their Security Level Commitments. The PALANTIR platform SHOULD provide risk profiling and assessment for a set of input R1.2.10 All use cases. surfaces provided corresponding stakeholder. The PALANTIR platform SHOULD support R1.2.11 management capabilities for the vulnerabilities All use cases. of the system under test. The PALANTIR platform SHOULD provide R1.2.12 coherent mitigation plans for corresponding All use cases. threat and attack vectors. End-user Ouestionnaire: question 21. The platform SHOULD provide a service Technical Questionnaire: R1.3.31 supporting risk assessment framework question 7. All use cases. End-user Ouestionnaire: The platform SHOULD provide a solution to *question 32, 33 and 34.* R1.4.5 deliver an incidence response plan tailored to specific end-user. All use cases.

Table 9: Requirements related to the Risk Analysis Framework component

3.1.7. PALANTIR Portal

In the PALANTIR platform, the **Portal** allows access to front-end elements of PALANTIR components that regard the entire project. The dashboard's instances provide access to different elements, depending

Document name:	Deliverable 2.3. Requirements & High-Level Design – Final					Page:	43 of 91
Reference:	1.0	Dissemination:	PU	Version:	1.0	Status:	Final



on the type of users. Secondly, the Security Dashboard provides views for actions at "operation time", in real-time, such as a view of alerts that are triggered by the TI, the TAR and event notifications generated by the Security Capabilities. The Security Dashboard also enables the SecaaS clients to review threat data and policies that are shared between different users, in order to build services tailored to their needs via a wizard-like environment. The Security Dashboard environment also provides a unified incident view (fusing information from multiple SMEs/MEs). Generally, the Security Dashboard includes all threat sharing and reporting capabilities, to provide views tailored to each stakeholder.

3.1.7.1. Subcomponents

The PALANTIR Portal implements the aforementioned functionalities through some subcomponents, with the most important functionality being the real-time information stream, which depicts the current status of the infrastructure as well as any identified problems and alerts in real-time. Integration in this case is of utmost importance, as most components have some interaction with the Portal and its related subcomponents, which are listed below:

- Central Portal and Security Dashboard User Interface (UI): The central Portal is the entry point for theplatform's UI Through it, and depending on the user, views from the various implemented tools and mechanisms become accessible. These views include risks identification, analysis and management aspects, policy definition aspects, infrastructure management and orchestration aspects and billing, account, and performance visualisation aspects. These views are combined in the Security Dashboard UI. Key views in the dashboard UI are accounting views for tracking of profits, costs and purchases, and the visualisations of security analytics.
- **User management** component: In order to achieve access control as well as the differentiation of views per stakeholder, a user management component is in place. Users, access control lists, and roles are kept in this subcomponent.
- Indicators of Compromise (IoC) Database: This subcomponent exposes an IoC database, which allows for storage and communication of technical and non-technical information about malware samples, incidents, attack patterns, defence intelligence and attacker profiles. The IoC database can store all such information in standardised formats, such as Structured Threat Information Expression (STIX) [21] or Trusted Automated Exchange of Intelligence Information (TAXII) [22].
- Correlation mechanism: Automatic correlation mechanism that, by discovering relationships between attributes, can help when similar situations occur in different organizations. The attributes that, through correlation, provide recommended solutions, are indicators of malware, incidents, attacker profiles, and security intelligence. This mechanism makes heavy use of the IoC database for both storage and retrieval. This component facilitates knowledge sharing with Computer Emergency Response Teams (CERT) and Computer Incident Response Teams (CSIRT).
- **Service Matching**: This component acts as an abstraction layer between the operator context and the security capability orchestration: it associates protection requirements (e.g., issued from the risk analysis) and subscriptions to the technical security capabilities that are to operate. In practice, this component will conduct two missions:
 - (i) determining which security capabilities should be leveraged to comply with the required level of protection: the level of protection refers to an arbitrary choice from the operator or can be a mitigation measure issued by the RAF to mitigate a risk detected in the customer infrastructure. The service matching produces a quote that forecasts the security capabilities' cost for different timespans and initiate the deployment of the selected solution.
 - o (ii) pinpointing which subscription is bound to a security capability instance for cost imputation purposes. This feature enables the financial tracking of the security capabilities' operation, and tracks downtime (e.g., due to fault occurrence in the security capability) to apply the corresponding SLA penalties.

Document name:	Deliverable 2.3. Requirements & High-Level Design – Final					Page:	44 of 91
Reference:	1.0	Dissemination:	PU	Version:	1.0	Status:	Final



• **Accounting dashboard**: This front-end component oversees informing the different PALANTIR stakeholders about their billing details. This dashboard exposes the fees and the revenues generated by the platform.

Table 10: Requirements related to the PALANTIR Portal component

Req. ID	Requirement description	Origin of requirement
R1.1.1	The platform SHALL provide registration and sign-in functionalities for the following roles: users, administrators.	Description of Action.
R1.1.2	The platform SHALL provide a dashboard in order to present results of analysis.	Description of Action.
R1.2.1	PALANTIR providers host SHALL provide telemetry and other auditing information relevant to the security mechanisms of the system.	All use cases.
R1.2.7	The PALANTIR eco-system SHALL be able to publish security KPI measuring the compliance of stakeholder with their Security Level Commitments.	All use cases.
R1.3.9	The platform SHOULD be able to monitor the deployed security capabilities and expose such data through programming interfaces for other internal components.	Technical Questionnaire: question 5.
R1.3.18	The platform SHOULD provide streaming of resource utilization data for billing in the Dashboard	All use cases.
R1.3.28	The platform SHOULD provide an interactive workflow to review risks, statistics, and security status of a SME	All use cases.
R1.3.32	The platform SHOULD provide a mean to suggest adequate products to cope with specific security requirements (e.g., risk to be mitigated) and specificities of the customer infrastructure.	Description of Action.
R.1.3.33	The platform SHOULD provide billing forecasting feature to assist the customer to evaluate cost/benefit ratio of responding to a security requirement.	Description of Action.

3.2. Inter-Component interfaces

Following the PALANTIR architecture and the description of components' roles, this section presents the interaction between the main components of the PALANTIR architecture. It is the starting point of the technical WPs for specifying the interfaces of each component being developed, or used, in PALANTIR.

Document name:	Deliverable 2.3. Requirements & High-Level Design – Final						45 of 91
Reference:	1.0	Dissemination:	PU	Version:	1.0	Status:	Final



3.2.1. Security Capabilities Hosting Infrastructure

The SCHI manages the backend intercommunication and hosting capabilities of the PALANTIR component ecosystem. This module interacts with the rest of the PALANTIR platform through the following interfaces/message buses:

- **Data Collector for Threat Intelligence**: This interface provides the endpoint for the PALANTIR Threat Intelligence component to collect underlying monitoring and networking data to use them as input for threat training, and detection. This interface includes the agents running on devices under PALANTIR supervision to monitor their state and risk state.
- Threat Intelligence Training & Inference: This interface provides the ML mechanisms running under the Threat Intelligence component to collect the processed data ready to be used either for training, or inference and assess the risk of the infrastructure under test.
- **Security Capabilities Orchestration**: This interface communicates with the SCO component and provides the API binding of a service orchestration solution to the PALANTIR platform.
 - o **Security Capability Catalogue**: This interface provides the API for the security service catalogue of the PALANTIR platform in the frame of SCO component.
- Attestation Data Collector: This interface collects the attestation monitoring data for the Trust, Attestation and Recovery component.
- **Attestation Agents**: This interface provides the API for attestation agents to connect to the PALANTIR platform and report the attestation state.
- **Risk Auditing Probes**: This interface collects the risk assessment reports for the corresponding use cases running, so as to be processed by the Risk Analysis Framework component.

3.2.2. Security Capabilities

The PALANTIR SecaaS capabilities needs the interaction and coordination of different PALANTIR components, as well as the collaboration with them to obtain different data sources and improve the SecaaS capabilities functionality. The SecaaS component interacts with the components presented in Figure 8:

- The **Threat Intelligence** component offers advanced analytics capabilities based on Machine Learning and Remediation techniques. The communication between this component and SecaaS component is performed with a *Control Loop* where TI component traces traffic from the SecaaS capabilities through *Distributed Collection* for signs of malicious traffic.
- The SecaaS component needs to be orchestrated and managed by a component with the necessary requirements to perform this task. The Security Capabilities Orchestrator manages different necessary SecaaS capabilities' characteristics for the correct functioning, such as its lifecycle management, the SecaaS services monitoring and the SecaaS services deployment ondemand considering the real-time context information. The communication is also produced with a Control Loop and is performed when malicious traffic is detected, and selected actions must be executed by the SecaaS capabilities to block and interrupt the attack. Finally, the security capabilities expose a self-check interface to the security orchestrator to permit the integrity assessment of the internal logic of Security Capabilities.

3.2.3. Security Capabilities Orchestration

When obtaining specific information within the PALANTIR platform, the following subcomponents inside SCO are expected to interact with several PALANTIR components.

SO interacts, actively or passively, with:

• The **Trust, Attestation & Recovery** component, in charge of performing periodic attestation of different hardware and software nodes to identify possible untrusted states. On the one hand, the SO provides TAR with specific infrastructure details (such as the container ID or the container's image ID related to a specific SC instance) so that the AE subcomponent can operate on these infrastructure virtual resources. It also notifies AE of the instantiation of any new SC instance (also understood as "new node registration"). On the other hand, the TAR component

Document name:	Deliverable 2.3. Requirements & High-Level Design – Final					Page:	46 of 91
Reference:	1.0	Dissemination:	PU	Version:	1.0	Status:	Final



transmits requests to either spin up a new SC on the network or to configure an already running one. The orchestrator is also polled by the recovery service subcomponent to assess any malfunction in a SC instance, and initiate remediation measures if needed.

- The dashboards, accessible through the **PALANTIR Portal** and able to show cybersecurity alerts, the status of the running services and other information.
- The **Service Matching** associates instance information from the Security Orchestrator monitoring subsystem to identify how service level agreements are respected and determine the billing information.

SCC interacts with:

- The Accounting and Security dashboards, accessible through the PALANTIR Portal: the Portal can also be used to provide access to the SCC, based on the user account's role, to expose a set of UIs for PALANTIR with, among others, features related to the catalogue. The user account control is basically part of this component, and the SCC uses it as well.
- The **Risk Analysis Framework** component: the security/privacy threats are identified based on impact assessment and its correlation with attack surface analysis. The overall risk is to be tracked and managed in a dynamic scenario where threat intelligence is updated. Such information should be useful for the SCC, to obtain the suitability of a service and the way it can minimise risk by being deployed on the network in each case, thus creating recommendations for service deployment, and sorting the catalogue of services according to each user's needs.
- The **Service Matching** component: selecting which security capability should be deployed requires accessing the technical specification of those available for deployment. To that extent, the Service Matching continuously queries the SCC to retrieve the needed information, such as the supported deployment model, the amount of CPU, RAM and storage required for execution, and which security features they implement.

Besides the interactions with other PALANTIR components, the SCC interacts with the SO subcomponent so that the latter can obtain the service packages, potentially their metadata and possibly instructions on security service graphs to be deployed – as well as the SO providing basic deployment status information.

Finally, SCO also interfaces against 3rd-party tools providing extra functionality but alien to the PALANTIR platform, such as the VIM and SDN controller or the MANO NFVO.

3.2.4. Threat Intelligence

The Threat Intelligence component communicates mainly with the **Security Capabilities** and the Security Capabilities Orchestration components creating a control loop. Threat Intelligence's Distributed Collectors module traces traffic from the network and the xNFs (i.e., from the Security Capability Hosting Infrastructure), analyses it for signs of malicious activity and outputs the detected anomalies to the Remediation & Recommendation module. The reactive measures to the cyber threats are then sent to the **Security Capabilities Orchestration** component, whose Security Orchestrator and Capability Management module pushes selected actions back to the Security-as-a-Service component.

Another inter-component communication is required for the sharing of threat data and remediation options, via the provider, with the other SecaaS clients. The Threat Intelligence component thus communicates also with the **PALANTIR Portal** component. Threat Intelligence data is shared using STIX format, while remediation policies adopt the Medium-level Security Policy Language (MSPL) and High-level Security Policy Language (HSPL) formats.

3.2.5. Trust, Attestation and Recovery

The TAR works in collaboration with most of the other components in the PALANTIR architecture, either to attest them, to leverage them for fault management, to retrieve the expected state of the attested components or to orchestrate recovery once an issue has been detected.

Document name:	Deliverable 2.3. Requirements & High-Level Design – Final					Page:	47 of 91
Reference:	1.0	Dissemination:	PU	Version:	1.0	Status:	Final



- Security Capabilities Hosting Infrastructure: The TAR interacts with the SCHI's devices mostly to run the remote attestation protocols, which retrieve the attestation proof from the RoT. Therefore, the TAR requires a communication channel with each individual attester (the platform being attested), more precisely with the RoT of the attester. From an architecture standpoint, there is no constraint outside of having a communication channel as it can be secured end-to-end between the RoT, which holds a private key and associated certificate, and the TAR. The SCHI hosts an Attestation Agent that is responsible for forwarding signed attestation proofs through REST API to Attestation Engine with TAR to perform attestation procedures. The aim of using REST API here is to make the Attestation Agent compatible with existing or new open-source technologies.
- Security Capabilities Orchestration: As the SCO is responsible for managing and deploying Security Capabilities over the SCHI, it is a critical partner component of TAR: the orchestration information is used by TAR to understand the infrastructure topology and how the Security Capabilities are deployed. The infrastructure topology and new node deployment notification is used by AE for verification and the failed verification is forwarded to Recovery Service component within the TAR to notify SCO about the recovery actions that need to be put in place. Within SCO, the Security Orchestrator hosts a Reference Measurement plugin for AE to retrieve the expected measurement used to attest the deployed services.
- Threat Intelligence: TAR outputs metadata into the TI component, to be consumed by the different analytic algorithms being used. Examples of metadata are the attestation results for the platform of SCHI, the attestation results for the Security Capabilities, the Fault or Breach detected, the Recovery actions. The TI could use the attestation results with other evidence to detect attacks such as Advanced Persistent Threat.
- **PALANTIR Portal**: TAR uses the Portal to present the security alerts and notifications related to the attestation or fault and breach management capabilities of the TAR. The Portal is also used to present the recovery actions either recommended or applied to the PALANTIR administrator. Access to the audit trails of TAR is one of the features that are exposed to the operators through the Portal.
- **Service Matching**: The TAR contacts the Service Matching when the remediation procedure requires the enactment of additional security features. The Service Matching intervenes to propose a set of security capabilities fulfilling the needed feature and a quote for its subscription and deployment.

3.2.6. Risk Analysis Framework

On the topic of Risk Analysis as-a-framework, PALANTIR builds a technology-independent toolset for critical asset identification. In the developed framework, the users (SME/ME) design and implement different risk profiles depending on their underlying infrastructure and digital asset collection. The implementation of the framework is based on the NIST (the US' National Institute of Standards and Technology organisation) SP 800-37 Rev. 2 specification and entails a two-layer environment. The upper layer refers to the user interaction via the portal, which visualizes the assets' risk collection from the user and the lower layer of the Security Capabilities Hosting Infrastructure, which maps the RAF to the different interfaces of the infrastructure and digital components, which are indexed in the report.

The corresponding interfaces of the Risk Analysis Framework are:

- PALANTIR Portal: The Risk Analysis Framework assesses the risk of the underlying test case and generates a report. This report is communicated to platform's Portal so as the PALANTIR provider can access the risk assessment in a visualised manner.
- **Security Capabilities Hosting Infrastructure**: This interface refers to the communication with the RAF endpoint and facilitating the collection of the necessary information for the generation of the report.

Document name:	Deliverable 2.3. Requirements & High-Level Design – Final					Page:	48 of 91
Reference:	1.0	Dissemination:	PU	Version:	1.0	Status:	Final



3.2.7. PALANTIR Portal

The UI of the PALANTIR Portal is essentially the "face" of the other components of the PALANTIR platform. Eventually, most components are in fact somehow connected to the dashboard. As such, the PALANTIR Portal and Security Dashboard is expected to interact at least with the following components, using message queues or data buses:

- Security Capabilities Catalogue: The Accounting Dashboard provides access to the Service Catalogue, when an authorised user is logged in.
- **Risk Analysis Framework**: The security/privacy threats are identified based on impact assessment and its correlation with the attack surface analysis. The overall risk is to be tracked and managed in a dynamic scenario where threat intelligence is updated. This information is sent to the security dashboard, utilised to provide warnings/notifications, as well as a risk assessment view.
- Security Capabilities Orchestration: Supplementary information by the security orchestrator is used by the dashboards. Moreover, the user account management subcomponent is utilised by the orchestrator. Finally, the orchestrator is responsible for the routing of the information from each security service to the appropriate dashboard view in the PALANTIR Portal. Finally, an overview of the running services is provided from the Security Orchestrator to the Portal.
- Security Capabilities: Monitoring data, security analytics, inferences from intelligent security services, alerts, and notifications are all sent to the security dashboard. As such, each security service defines the data it provides to the Portal, along with an accompanying view (UI) that is specific to it. As such each package of a security service, should also contain the aforementioned definitions.
- Threat Intelligence: The Threat Intelligence is meant to forward all threat findings to the PALANTIR Portal. The Portal shows an alert, and the information regarding the detected threat becomes accessible to the Portal's user.
- **Service Matching**: When a billing event occurs (e.g., SLA failure, instantiation of a security capability), the Service Matching identifies the impacted subscription. The latter is exposed in the Accounting Dashboard, relieving the user from the need to interpret technical elements when investigating the platform billing.

Document name:	Deliverable 2.3. Requirements & High-Level Design – Final						49 of 91
Reference:	1.0	Dissemination:	PU	Version:	1.0	Status:	Final



Conclusions

This document defines the requirements and overall architecture for the PALANTIR platform; all partners contributed to this work and the content of this document drives the implementation of the different components. Since the earlier version of this document, "D2.1. Requirements & High-Level Design – Interim", D2.3 takes into account the feedback from the Advisory Board and from the initial implementation work of the different components, to address any gaps that were found during the first half of the project.

The requirements are derived from two online questionnaires and their analysis performed by the consortium. One questionnaire targeted the potential end users of PALANTIR to gather both their technology and business expectations; the other questionnaire focused on technical subject matter experts to advise the project on technology choices. Partners from the consortium analysed the use cases presented in the Description of Action and the law and regulations that apply to PALANTIR to define additional requirements for the technical solution. This document specifies 91 requirements for the overall PALANTIR framework.

Furthermore, this deliverable refines the conceptual architecture from PALANTIR's Description of Action to create a block diagram architecture that drives the implementation WPs. Each component's role in the overall architecture is described and the interactions between components are detailed. The specific requirements that apply to a given component are also listed.

This deliverable equips the technical partners with the overall PALANTIR architecture and the requirements that each component must meet for PALANTIR to succeed. Along with the initial implementation phase, whose main outcomes are documented in the technical deliverables of WP3, 4 and 5, D2.4 paves the way for the translation of the aforementioned requirements into measurable KPIs, which will be used to validate the implementation of the PALANTIR solution. The definition and validation of such KPIs are included in the deliverables of WP6, namely in D6.1 Integration & Validation Report: Use case results and playbook (first prototype), and D6.2 Integration & Validation Report: Use case results and playbook (final prototype).

Document name:	Deliverable 2.3. Requirements & High-Level Design – Final					Page:	50 of 91
Reference:	1.0	Dissemination:	PU	Version:	1.0	Status:	Final



References

- [1] <u>RFC2119: Key words for use in RFCs to Indicate Requirement Levels</u>, Network Working Group IETF.
- [2] Cloud Security Alliance SecaaS definition
- [3] ETSI NFV-SEC013: Security Management and Monitoring specification
- [4] Trusted Computing Group.
- [5] <u>TCG Trusted Platform Module Library Specification, Family "2.0"</u>, Trusted Platform Module Working Group, TCG.
- [6] <u>TCG PC Client Specific Platform Firmware Profile Specification</u>, PC Client Working Group, TCG.
- [7] <u>GNU GRUB Measured Boot</u>, GNU.
- [8] <u>Linux Integrity Measurement Architecture</u>.
- [9] TCG Platform Certificate Profile, Infrastructure Working Group, TCG.
- [10] Security Protocol and Data Model (SPDM) Architecture, Security Task Force, DMTF.
- [11] Vallentin, M., Paxson, V., & Sommer, R. (2016). VAST: A Unified Platform for Interactive Network Forensics. In 13th USENIX Symposium on Networked Systems Design and Implementation (NSDI'16) (pp. 345-362).
- [12] Onwubiko, C., & Ouazzane, K. (2020). SOTER: A playbook for cybersecurity incident management. IEEE Transactions on Engineering Management.
- [13] J. Steinke, B. Bolunmez, L. Fletcher, V. Wang, A.J. Tomassetti, K.M. Repchick, S.J. Zaccaro, R.S. Dalal, L.E. Tetrick: Improving cybersecurity incident response team effectiveness using teams-based research, IEEE Secur. Priv., 13 (4) (2015), pp. 20-29.
- [14] A. Ahmad, J. Webb, K.C. Desouza, J. Boorman Strategically-motivated advanced persistent threat: definition, process, tactics and a disinformation model of counterattack. Comput. Sec., 86 (2019), pp. 402-418.
- [15] Ahmad, A., Maynard, S. B., Desouza, K. C., Kotsias, J., Whitty, M. T., & Baskerville, R. L. (2021). How can organizations develop situation awareness for incident response: A case study of management practice. Computers & Security, 101, 102122.
- [16] A. Ahmad, J. Hadjkiss, A.B. Ruighaver: Incident Response Teams Challenges in Supporting the Organizational Security Function, Comput. & Sec., 31 (5) (2012), pp. 643-652.
- [17] E. Agyepong, Y. Cherdantseva, P. Reinecke, P. Burnap Challenges and performance metrics for security operations center analysts: a systematic review J. Cyber Sec. Technol. (2019), pp. 1-28.
- [18] P. Cichonski, T. Millar, T. Grance, K. Scarfone. NIST Special Publication 800-61, Revision 2: Computer Security Incident Handling Guide NIST, US Department of Commerce (2012).
- [19] C. Macabante, S. Wei, D. Schuster. Elements of cyber-cognitive situation awareness in organizations, Proceedings of the Human Factors and Ergonomics Society Annual Meeting, SAGE Publications Sage, CA: Los Angeles, CA (2019), pp. 1624-1628.
- [20] P4 Language and Related Specifications, P4 Language Consortium.
- [21] <u>Structured Threat Information Expression</u>, Cyber Threat Intelligence Technical Committee, OASIS.
- [22] <u>Trusted Automated Exchange of Intelligence Information</u>, Cyber Threat Intelligence Technical Committee, OASIS.
- [23] Risk Management, Approaches for SMEs, ENSIA.
- [24] The Hive Project.

Document name:	Deliverable 2.3. Requirements & High-Level Design – Final					Page:	51 of 91
Reference:	1.0	Dissemination:	PU	Version:	1.0	Status:	Final



- [25] MIG: Mozilla InvestiGator.
- [26] AlienVault, AT&T.
- [27] <u>Cyphon</u>.
- [28] SIFT, SANS Institute.
- [29] Sarbanes-Oxley Act, United States federal law, 2002.
- [30] Health Insurance Portability and Accountability Act, United States federal, 1996.
- [31] Payment Card Industry Data Security Standard, Payment Card Industry Security Standards Council.
- [32] ISO/IEC 27001 Information security management, ISO.
- [33] National Vulnerability Database, Special Publication 800-53, NIST.



Appendix A.: End-user questionnaire and results collected

The goal of this End-user Questionnaire is to gather advice on the PALANTIR architecture, services, user experience and operational model.

PALANTIR portal Threat Intelligence Collects network traffic, analyzes and reports trreats, suggests remediation Security as a Service Security as a Service

Figure 11: Overview of PALANTIR components

Presentation of PALANTIR

Throughout the course of the PALANTIR project, the consortium will create a technical framework enabling the provision of next-generation, cost-effective Security-as-a-Service (SecaaS) services to Small and Medium Enterprises (SME) and Micro-Enterprises (ME), by leveraging novel technologies such as Network Function Virtualisation (NFV), Security Orchestration, Remote Attestation, Machine Learning (ML), Policy-based Remediation and Multi-attribute Risk Assessment. A general vision on the PALANTIR SecaaS platform for cyber-resiliency is depicted in Figure 12, showing the main operational blocks.

Document name:	Delive	able 2.3. Requirer	ments & High-Leve	I Design – F	inal	Page:	53 of 91
Reference:	1.0	Dissemination:	PH	Version:	1.0	Status:	Final



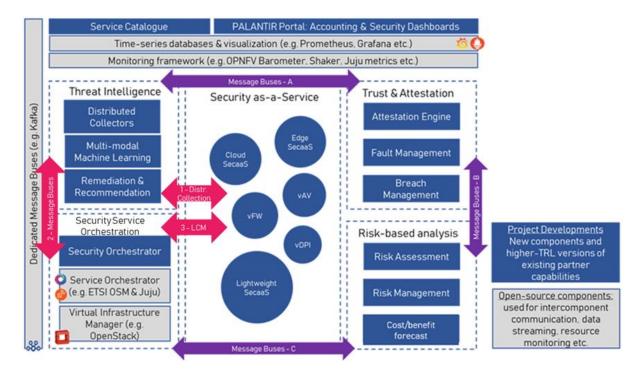


Figure 12: Overview of the PALANTIR proposed architecture

The security services are hosted on top of a NFV architecture, whose management and orchestration layer are enhanced with a dedicated Security Orchestration and Service Catalogue.

The Threat Intelligence component provides advanced analytics capabilities, based on ML and distributed collectors that can be part of the security services or monitoring the client network. The Remediation and Recommendation Module is responsible for defining the threat mitigation solution; it can deploy new security services or reconfigure existing ones.

The Trust and Attestation component is responsible for monitoring the integrity of the security services – and the underlying hosting infrastructure – to ensure the correct operation of PALANTIR. In case of attack or breach detection, a remediation procedure is deployed, which includes notification if needed.

Use case presentation

The consortium aims at demonstrating the PALANTIR solution in the following 3 use cases:

- 1. Securing private medical practices with lightweight SecaaS: Private medical practices are prime examples of MEs with high security and data protection needs. Private practices frequently suffer from critical data breaches and the staff is usually not in the position to handle a cyberattack. PALANTIR will illustrate at minimum two cases of attacks prevented by the Lightweight SecaaS gateway and/or Cloud SecaaS in this use case.
- 2. Uninterrupted Electronic Commerce with Cloud SecaaS: Small businesses with e-commerce operations are increasingly leveraging cloud services along with local infrastructure for expense savings, yet they do not always ensure that these services use strong online security measures. In this use case, PALANTIR will demonstrate a personalised enterprise grade solution offered to the end-user at affordable cost by minimizing cost of licenses, software and hardware.
- 3. Live Threat Intelligence Sharing in a large-scale Edge scenario: In this use case, the PALANTIR provider would be able to i) jointly analyse information from multiple clients to detect incidents which would remain unnoticed if each client was treated individually and ii) exploit the live threat intelligence feedback from the community of users directly into the local network of the user, through its provided gateway or in the network infrastructure.

Document name:	Deliverable 2.3. Requirements & High-Level Design – Final					Page:	54 of 91
Reference:	1.0	Dissemination:	PU	Version:	1.0	Status:	Final



Methodology

The PALANTIR project has identified 5 criteria and their respective sub-criteria that can potentially affect the development and adoption if its proposed services. Please answer the questions using the following instructions:

Each criterion will be rated according to its degree of relative importance to the other criteria within the group using pair wise comparisons to rank them. The method is able to test the consistency of the replies. Please indicate your preference between two criteria by providing a range of values between 0 and 8 [lower bound, upper bound], utilising increments of 1.

As shown in the table below when two criteria are of equal importance, they should take a score of 0. When one criterion is more important than another criterion, then it should take a score between 2 and 8, depending on how much more important it is compared to the other criterion, with 0 indicating that is much more important.

The scale used to find pair wise relative importance between the different criteria is a nine-point scale as follows:

Importance	Definition	Explanation
0	Equalimportance	The two criteria are of equal importance
2	Moderate importance	Experience and judgment favours one criterion
4	Strong importance	One criterion is strongly favoured
6	Very strong importance	One criterion is dominant over the other
8	Extreme importance	One criterion is favoured by at least an order of magnitude over the other
1,3,5,7	intermediate values	Used as a compromise between two of the above numbers

Figure 13: AHP scale definition

The criteria and sub-criteria identified are depicted in the following figure.

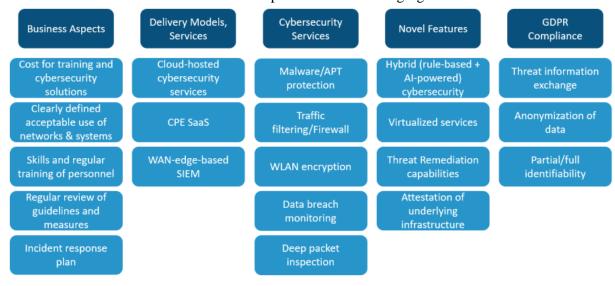



Figure 14: Factors affecting PALANTIR adoption and evolution

Business-type related questions (13 questions)

<u>Question 1:</u> Do you consider your business sector as being prone to cyberattacks? <u>Possible responses</u>: *Not really, Somewhat prone, Very prone, I don't know*

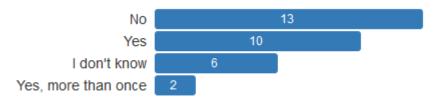
Document name:	Deliverable 2.3. Requirements & High-Level Design – Final					Page:	55 of 91
Reference:	1.0	Dissemination:	PU	Version:	1.0	Status:	Final





Question 2: Has your organisation suffered any cyberattack or other type of security breach over the last two years?

Possible responses: No, Yes, Yes-more than once, I don't know



Question 3: Which do you consider the most dangerous type of attack for your organisation?

<u>Possible responses:</u> *Volumetric/DDoS, Man-in-the-middle, APTs, Malware, Phishing, I don't know, Other (Free text option)*

Attack type		Number of answer deselection (is not considered the most dangerous)				
Volumetric/DDoS	10	25				
Man-in-the-Middle	10	25				
APTs	11	24				
Malware	22	13				
Phishing	22	13				
I don't know	1	35				
Other: Ransomware	2	0				
Other: Cryptomining	1	0				

Question 4: Have you received any notifications and/or complaints with regard to the security of the IT system over the last year?

<u>Possible responses:</u> *Volumetric/DDoS, Man-in-the-middle, APTs, Malware, Phishing, I don't know, Other (Free text option)*

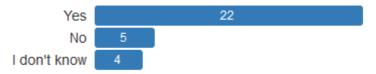
Attack type	Number of answer selection (have received)	Number of answer deselection (have not received)
Volumetric/DDoS	4	25
Man-in-the-Middle	0	29
APTs	2	27
Malware	9	20
Phishing	13	16
I don't know	7	29
Other: No	2	0

Document name:	Deliverable 2.3. Requirements & High-Level Design – Final					Page:	56 of 91
Reference:	1.0	Dissemination:	PU	Version:	1.0	Status:	Final




Attack type		Number of answer deselection (have not received)
Other: Cryptomining	1	0
Other: Potential open ports and non-up-to- date exposed services	1	0

<u>Question 5:</u> Have you determined who is responsible for cybersecurity in your company? <u>Possible responses:</u> *Yes, No, I don't know, Other (Free text option)*

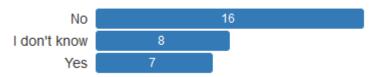


<u>Question 6:</u> Have you applied restrictions to prevent users downloading 3rd party apps? <u>Possible responses:</u> *Yes, No, I don't know, Other (Free text option)*



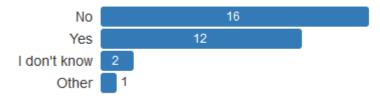
<u>Question 7:</u> Have you ever had a vulnerability assessment or penetration test conducted on your network or websites?

<u>Possible responses:</u> Yes, No, I don't know, Other (Free text option)



Question 8: Do you have a Bring Your Own Device (BYOD) Policy in place for employees who use personal devices for work?

Possible responses: Yes, No, I don't know, Other (Free text option)



Other responses:

the company encourages bringing our own devices but there's no security policy in place

Question 9: What is the business sector of your company?


<u>Possible responses:</u> IT services, IT equipment manufacturer, Academia, Other (Free text option)

Document name:	Delive	erable 2.3. Require	ments & H	ligh-Level Design – F	inal	Page:	57 of 91	
Reference:	1.0	Dissemination:	PU	Version:	1.0	Status:	Final	






Other responses:



Question 10: How many employees does your company have?

<u>Possible responses:</u> less than 10, between 10 and 20, between 20 and 50, between 50 and 100, more than 100



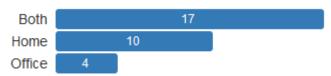
Question 11: Pre-COVID, where did the employee of your company work from (home, office, both, other)?

<u>Possible responses:</u> *Home, Office, Both, Other (Free text option)*



Question 12: Post-COVID, where do you envision the employee of your company will work from (home, office, both, other)?

<u>Possible responses:</u> *Home, Office, Both, Other (Free text option)*

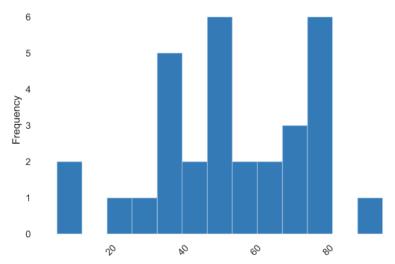


Question 13: What balance would you like between the CAPEX and OPEX costs of the solution? (0% being no CAPEX, 100% being no OPEX)

Possible responses: Percentage (0-100) %

Document name:	Deliver	Deliverable 2.3. Requirements & High-Level Design – Final					58 of 91
Reference:	1.0	Dissemination:	PU	Version:	1.0	Status:	Final





Use case related questions (4 questions)

Question 14: Do you offer Open Wi-Fi / Open networks? Possible responses: Yes, No, I don't know.

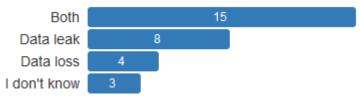


Question 15: Do you block access to some services, i.e. Google Drive?

Possible responses: Yes, No, I don't know.



Question 16: What has a more negative impact for you organisation, data loss or data leak? Possible responses: Data loss, Data leak, Both, I don't know.



Question 17: What are the possible results of an attack on a computer network of your organisation? Possible responses: Loss or corruption of sensitive data that is essential for a company's survival and success, Diminished reputation and trust among customers, The decline in value with shareholders, Reduced brand value, Reduction in profits, Other (Free text option)

Result of an attack		Number of answer deselection (is not possible result)
Loss or corruption of sensitive data that is essential for a company's survival and success		7
Diminished reputation and trust among customers	20	10
The decline in value with shareholders	6	24
Reduced brand value	11	19
Reduction in profits	9	21

Document name:	Deliverable 2.3. Requirements & High-Level Design – Final					Page:	59 of 91
Reference:	1.0	Dissemination:	PU	Version:	1.0	Status:	Final



Result of an attack		Number of answer deselection (is not possible result)			
Other: GDPR risk	1	0			

Services related questions (10 questions)

Question 18: How is the following software managed and installed on your organisation's computer system?

- Firewall
- Updates on the Operating System (e.g., Microsoft Windows)
- Third-party updates (e.g., Adobe, Java)

<u>Possible responses:</u> Automatically (organisation), Mix of automatic and manual (organisation), Mix of automatic and manual (end-user), Automatic (user), Manual (user)

Software		Mix of automatic and manual (organization)	Mix of automatic and manual (end- user)	Automatic (user)	Manual (user)
Firewall	8	14	0	2	6
Updates on the Operating System (e.g., Microsoft Windows)	111	4	3	4	9
Third-party updates (e.g., Adobe, Java)	7	4	1	6	12

Question 19: Is there a separate WLAN for employees and guests? Possible responses: Yes, No, I don't know.



Question 20: How often do you do perform the following?

- Use secure and encrypted communication connections on the Internet
- Perform data backup processes
- Check functionality and readability of the backup
- Change default passwords on networking equipment

Possible responses: Never, Seldom, Occasionally, Frequently, Always, N/A

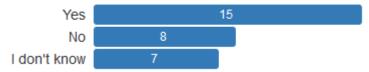
Activity	Never	Seldom	Occasionally	Frequently	Always	N/A
Use secure and encrypted communication connections on the Internet	0	3	8	11	8	0
Perform data backup processes	1	2	11	9	6	0
Check functionality and readability of the backup	3	10	10	4	1	0
Change default passwords on networking equipment	1	11	9	5	2	0

Document name:	Deliver	Deliverable 2.3. Requirements & High-Level Design – Final					60 of 91
Reference:	1.0	Dissemination:	PU	Version:	1.0	Status:	Final



Question 21: Is the storage of the backup physically separate (offline)?

Possible responses: Yes, No, I don't know.



Question 22: Is it possible to provide access to an internal personal data processing system through the internet (e.g. for certain users or groups of users)?

Possible responses: Yes, No, I don't know.



<u>Question 23:</u> Can personal data processing activities be performed without log files being created? <u>Possible responses:</u> *Yes, No, I don't know.*

I don't know	12	
Yes	10	
No	8	

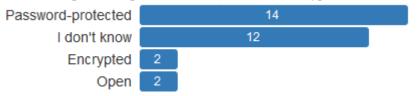
<u>Question 24:</u> What level of password secrecy/complexity is being enforced at your organization (check all that apply)?

<u>Possible responses:</u> *Minimum length, Mix of characters, Restrict password reuse, Mandatory Password Resets, Authentication manager,* Other (Free text option)

Password secrecy/complexity	Number of answer selection (is enforced)	Number of answer deselection (is not enforced)
Minimum length	15	15
Mix of characters	23	7
Restrict password reuse	9	21
Mandatory Password Resets	12	18
Authentication manager	6	24
Other: None	1	0

Question 25: How is financial, medical and/or PII (Personally Identifiable Information) stored on your computers, and what kind of security is in place to protect it?

<u>Possible responses:</u> Open, Password-protected, Encrypted, I don't know.



Question 26: Which of the following do you or your organisation apply?

- Secure, encrypted way for employees working from home to access your corporate network
- Log activity on your network and have the capability to identify suspicious behaviour
- External cloud services or are the services hosted only within your private network

Possible responses: Yes, Partially, No, I don't know

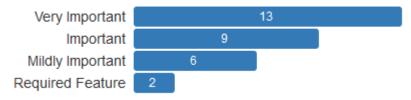
Document name:	Deliver	able 2.3. Requirer	Page:	61 of 91			
Reference:	1.0	Dissemination:	PU	Version:	1.0	Status:	Final



Organisation Measures	Yes	Partially	No	I don't know
Secure, encrypted way for employees working from home to access your corporate network.		3	5	0
Log activity on your network and have the capability to identify suspicious behaviour.	10	7	8	5
External cloud services or are the services hosted only within your private network.	15	9	4	2

<u>Question 27:</u> How important is to you to have visibility into the health of the underlying infrastructure hosting the services?

<u>Possible responses:</u> Not important, Mildly Important, Important, Very Important, Required Feature.



Feature related questions (3 questions)

<u>Question 28:</u> Which do you consider the most important security feature currently lacking from the cybersecurity software used in your organisation?

<u>Possible responses:</u> Antivirus, Application-based Policies, Availability and Overloading Analysis, Backup Management, Data Exfiltration Protection, Filtering, Firewalls, Honeypots, IDPS, Network Activity Monitoring, Network Isolation for Compromised Systems, Port and Service Scanning, Remote Attack Detection, Traffic Classifier, VPN Services, Other.

Value	Count	Frequency (%)
Data Exfiltration Protection	5	12.2%
Network Isolation for Compromised Systems	3	7.3%
Traffic Classifier	3	7.3%
Firewalls	3	7.3%
VPN Services	2	4.9%
Backup Management	2	4.9%
Antivirus	2	4.9%
Network Activity Monitoring	2	4.9%
Port and Service Scanning	1	2.4%
Other	1	2.4%
Other values (4)	4	9.8%

Question 29: Do you (or your company) care about:

- The solution being proprietary?
- Based on open-source software?
- Being compliant with the relevant industry standards?

<u>Possible responses:</u> Not important, Mildly Important, Important, Very Important, Required Feature, I don't know

Document name:	Delive	able 2.3. Requirer	Page:	62 of 91			
Reference:	1.0	Dissemination:	PU	Version:	1.0	Status:	Final



Feature	Not important	Mildly important	Important	Very important	Required	I don't know
The solution being proprietary.	7	8	6	3	0	4
Based on open-source software.	4	8	7	6	0	2
Being compliant with the relevant industry standards.	0	1	10	10	7	0

Question 30: How important is it for you (or your company) to know the security state of the underlying infrastructure (e.g. have proof that it is running up-to-date firmware, OS)? Possible responses: Not important, Mildly Important, Important, Very Important, Required Feature, I don't know

Very Important		11	
Important		11	
Required Feature	3		
Mildly Important	3		

GDPR compliance questions

Question 31: What do you consider as personal network data?

<u>Possible Responses:</u> (IP, application identification, user identification, service classification, traffic prioritization) *Check one or more of the suggestions.*

Network data	Number of answer selection (is considered)	Number of answer deselection (is not considered)
IP	20	7
Application identification	11	16
User identification	26	1
Service classification	4	23
Traffic prioritization	1	26

The following questions were implemented using the AHP methodology detailed in section 2.1.1.

Business aspects

Question 32: Which of the following do you consider more important?

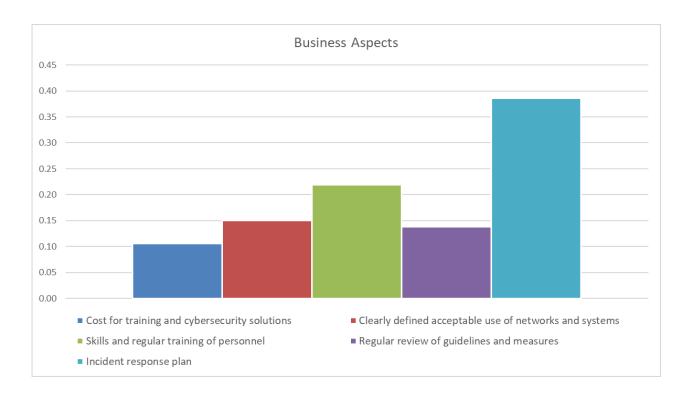
Cost cybers	for ecurity	training solutions	and	8	7	6	5	4	3	2	1	0	1	2	3	4	5	6	7	8	Clearly defined acceptable use of networks & systems
Cost cybers	for ecurity	training solutions	and	8	7	6	5	4	3	2	1	0	1	2	3	4	5	6	7	8	Skills and regular training of personnel
Cost cybers	for ecurity	training solutions	and	8	7	6	5	4	3	2	1	0	1	2	3	4	5	6	7	8	Regular review of guidelines and measures
Cost cybers	for ecurity	training solutions	and	8	7	6	5	4	3	2	1	0	1	2	3	4	5	6	7	8	Incident response plan
Clearly use of		ned accep		8	7	6	5	4	3	2	1	0	1	2	3	4	5	6	7	8	Skills and regular training of personnel

Document name:	Deliver	able 2.3. Requirer	Page:	63 of 91			
Reference:	1.0	Dissemination:	PU	Version:	1.0	Status:	Final



Clearly defined acceptable use of networks & systems	8	7	6	5	4	3	2	1	0	1	2	3	4	5	6	7	8	Regular review of guidelines and measures
Clearly defined acceptable use of networks & systems	8	7	6	5	4	3	2	1	0	1	2	3	4	5	6	7	8	Incident response plan
Skills and regular training of personnel	8	7	6	5	4	3	2	1	0	1	2	3	4	5	6	7	8	Regular review of guidelines and measures
Skills and regular training of personnel	8	7	6	5	4	3	2	1	0	1	2	3	4	5	6	7	8	Incident response plan
Regular review of guidelines and measures	8	7	6	5	4	3	2	1	0	1	2	3	4	5	6	7	8	Incident response plan

Sub-criterion	Weight	Rank
Cost for training and cybersecurity solutions	0.106	5
Clearly defined acceptable use of networks & systems	0.150	3
Skills and regular training of personnel	0.219	2
Regular review of guidelines and measures	0.139	4
Incident response plan	0.368	1



Delivery Models, Services

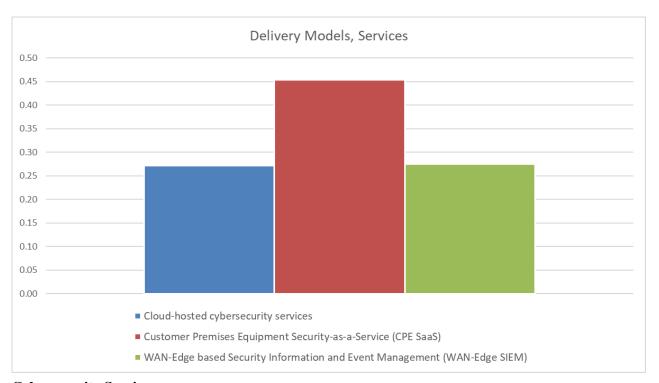
Document name:	Deliverable 2.3. Requirements & High-Level Design – Final Page: 64 of 91							
Reference:	1.0	Dissemination:	PU	Version:	1.0	Status:	Final	



Question 33: Which of the following do you consider more important?

Cloud-hosted services	cybersecurity	8	7	6	5	4	3	2	1	0	1	2	3	4	5	6	7	8	Customer Premises Equipment Security-as-a- Service (CPE SaaS)
Cloud-hosted services	cybersecurity	8	7	6	5	4	3	2	1	0	1	2	3	4	5	6	7	8	WAN-Edge based Security Information and Event Management (WAN-Edge SIEM)
Customer Equipment Service (CPE S	Premises Security-as-a- aaS)	8	7	6	5	4	3	2	1	0	1	2	3	4	5	6	7	8	WAN-Edge based Security Information and Event Management (WAN-Edge SIEM)

Sub-criterion	Weight	Rank
Cloud-hosted cybersecurity services	0.271	3
Customer Premises Equipment Security-as-a- Service (CPE SaaS)	0.454	1
WAN-Edge based Security Information and Event Management (WAN-Edge SIEM)	0.275	2



Cybersecurity Services

Question 34: Which of the following do you consider more important?

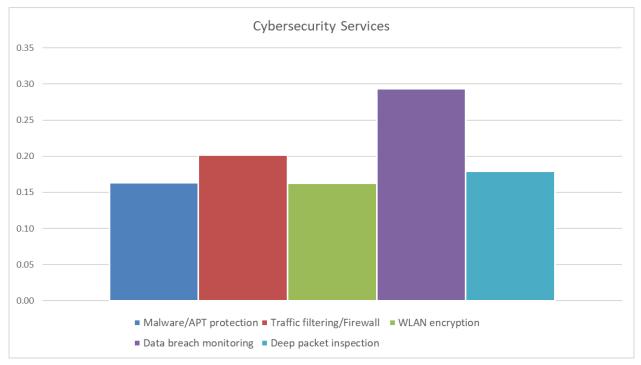
|--|

Document name:	Delive	able 2.3. Requirer	nents & High-Leve	l Design – F	inal	Page:	65 of 91
Reference:	1.0	Dissemination:	PU	Version:	1.0	Status:	Final



Malware/APT protection	8	7	6	5	4	3	2	1	0	1	2	3	4	5	6	7	8	WLAN encryption
Malware/APT protection	8	7	6	5	4	3	2	1	0	1	2	3	4	5	6	7	8	Data breach monitoring
Malware/APT protection	8	7	6	5	4	3	2	1	0	1	2	3	4	5	6	7	8	Deep packet inspection
Traffic filtering/Firewall	8	7	6	5	4	3	2	1	0	1	2	3	4	5	6	7	8	WLAN encryption
Traffic filtering/Firewall	8	7	6	5	4	3	2	1	0	1	2	3	4	5	6	7	8	Data breach monitoring
Traffic filtering/Firewall	8	7	6	5	4	3	2	1	0	1	2	3	4	5	6	7	8	Deep packet inspection
WLAN encryption	8	7	6	5	4	3	2	1	0	1	2	3	4	5	6	7	8	Data breach monitoring
WLAN encryption	8	7	6	5	4	3	2	1	0	1	2	3	4	5	6	7	8	Deep packet inspection
Data breach monitoring	8	7	6	5	4	3	2	1	0	1	2	3	4	5	6	7	8	Deep packet inspection

Sub-criterion	Weight	Rank
Malware/APT protection	0.164	4
Traffic filtering/Firewall	0.202	2
WLAN encryption	0.162	5
Data breach monitoring	0.293	1
Deep packet inspection	0.179	3



Novel Features

Question 35: Which of the following do you consider more important?

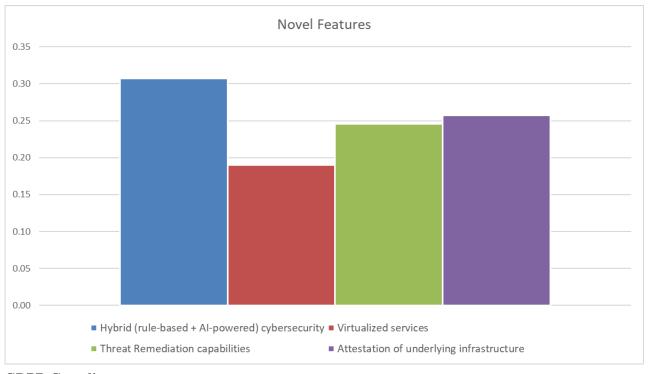
				\mathcal{C}	,						1						
Hybrid (rule-based + AI-powered) cybersecurity	8 7	6	5	4	3	2	1	0	1	2	3	4	5	6	7	8	Virtualised services
Hybrid (rule-based + AI-powered) cybersecurity	8 7	6	5	4	3	2	1	0	1	2	3	4	5	6	7	8	Threat Remediation capabilities

Document name:	Deliver	able 2.3. Requirer	nents & High-Leve	Design – F	inal	Page:	66 of 91
Reference:	1.0	Dissemination:	PU	Version:	1.0	Status:	Final



Hybrid (rule-based + AI-powered) cybersecurity	8	7	6	5	4	3	2	1	0	1	2	3	4	5	6	7	8	Attestation of underlying infrastructure
Virtualised services	8	7	6	5	4	3	2	1	0	1	2	3	4	5	6	7	8	Threat Remediation capabilities
Virtualised services	8	7	6	5	4	3	2	1	0	1	2	3	4	5	6	7	8	Attestation of underlying infrastructure
Threat Remediation capabilities	8	7	6	5	4	3	2	1	0	1	2	3	4	5	6	7	8	Attestation of underlying infrastructure

Sub-criterion	Weight	Rank
Hybrid (rule-based + AI-powered) cybersecurity	0.307	1
Virtualised services	0.190	4
Threat Remediation capabilities	0.246	3
Attestation of underlying infrastructure	0.257	2



GDPR Compliance

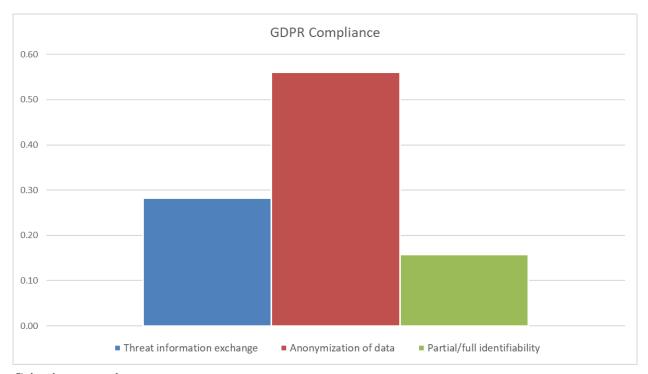
Question 36: Which of the following do you consider more important?

Threat information exchange	8	7	6	5	4	3	2	1	0	1	2	3	4	5	6	7	8	Anonymization of data
Threat information exchange	8	7	6	5	4	3	2	1	0	1	2	3	4	5	6	7	8	Partial/full identifiability
Anonymization of data	8	7	6	5	4	3	2	1	0	1	2	3	4	5	6	7	8	Partial/full identifiability

Document name:	Deliver	able 2.3. Requirer	Page:	67 of 91			
Reference:	1.0	Dissemination:	PU	Version:	1.0	Status:	Final



Sub-criterion	Weight	Rank
Threat information exchange	0.282	2
Anonymization of data	0.560	1
Partial/full identifiability	0.158	3



Criteria comparison

Question 37: Which of the following do you consider more important?

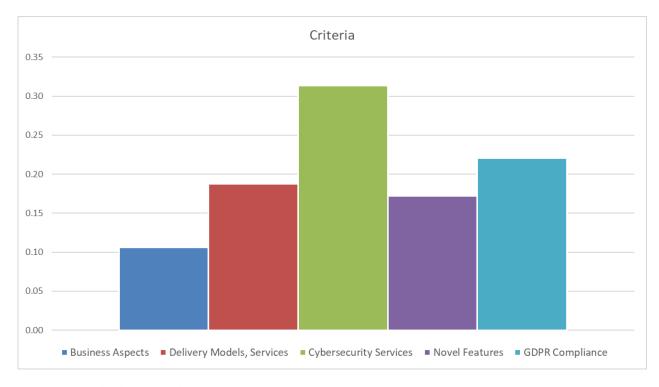
												1						
Business Aspects	8	7	6	5	4	3	2	1	0	1	2	3	4	5	6	7	8	Delivery Models, Services
Business Aspects	8	7	6	5	4	3	2	1	0	1	2	3	4	5	6	7	8	Cybersecurity Services
Business Aspects	8	7	6	5	4	3	2	1	0	1	2	3	4	5	6	7	8	Novel Features
Business Aspects	8	7	6	5	4	3	2	1	0	1	2	3	4	5	6	7	8	GDPR Compliance
Delivery Models, Services	8	7	6	5	4	3	2	1	0	1	2	3	4	5	6	7	8	Cybersecurity Services
Delivery Models, Services	8	7	6	5	4	3	2	1	0	1	2	3	4	5	6	7	8	Novel Features
Delivery Models, Services	8	7	6	5	4	3	2	1	0	1	2	3	4	5	6	7	8	GDPR Compliance
Cybersecurity Services	8	7	6	5	4	3	2	1	0	1	2	3	4	5	6	7	8	Novel Features
Cybersecurity Services	8	7	6	5	4	3	2	1	0	1	2	3	4	5	6	7	8	GDPR Compliance
Novel Features	8	7	6	5	4	3	2	1	0	1	2	3	4	5	6	7	8	GDPR Compliance

Criterion	Weight	Rank
Business Aspects	0.106	5
Delivery Models, Services	0.187	3
Cybersecurity Services	0.314	1
Novel Features	0.172	4

Document name:	Delive	able 2.3. Requirer	inal	Page:	68 of 91		
Reference:	1.0	Dissemination:	PU	Version:	1.0	Status:	Final



Criterion	Weight	Rank
GDPR Compliance	0.221	2



Global Sub-criteria comparison

Criterion	Rank	Sub-criterion	Weight	Rank
		Cost for training and cybersecurity solutions	0.021	20
		Clearly defined acceptable use of networks & systems	0.030	18
Business Aspects	5	Skills and regular training of personnel	0.044	11
		Regular review of guidelines and measures	0.028	19
		Incident response plan	0.077	3
	3	Cloud-hosted cybersecurity services	0.054	8
Delivery Models, Services		Customer Premises Equipment Security-as- a-Service (CPE SaaS)	0.091	2
		WAN-Edge based Security Information and Event Management (WAN-Edge SIEM)	0.055	7

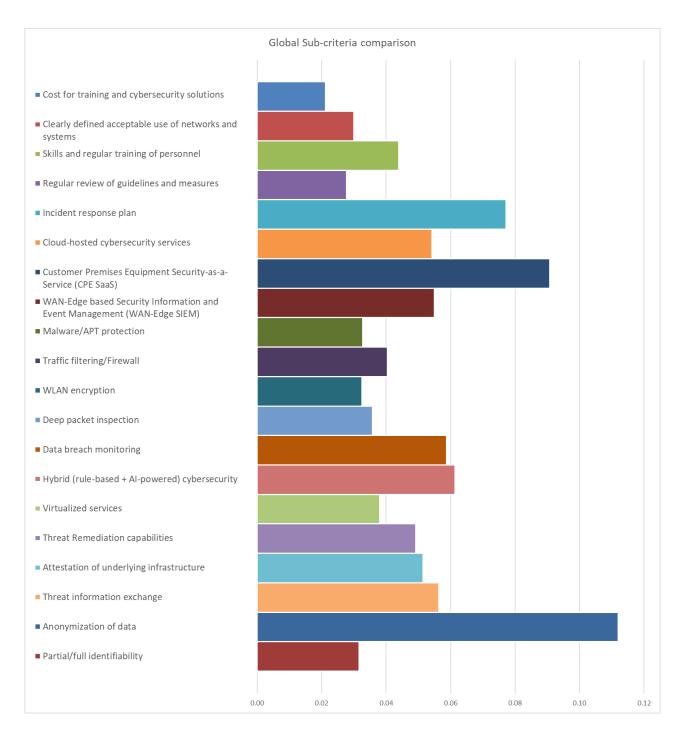
Document name:	Delive	able 2.3. Requirer	Page:	69 of 91			
Reference:	1.0	Dissemination:	PU	Version:	1.0	Status:	Final



Criterion	Rank	Sub-criterion	Weight	Rank
		Malware/APT protection	0.033	15
Cybersecurity	1	Traffic filtering/Firewall	0.040	12
Services	1	WLAN encryption	0.032	16
		Data breach monitoring	0.059	5
		Deep packet inspection	0.036	14
		Hybrid (rule-based + AI-powered) cybersecurity	0.061	4
		Virtualised services	0.038	13
Novel Features	4	Threat Remediation capabilities	0.049	10
		Attestation of underlying infrastructure	0.051	9
CDDD		Threat information exchange	0.056	6
GDPR Compliance	2	Anonymization of data	0.112	1
		Partial/full identifiability	0.032	17

Document name:	Delive	rable 2.3. Requirer	Page:	70 of 91			
Reference:	1.0	Dissemination:	PU	Version:	1.0	Status:	Final







Appendix B.: Technical questionnaire and results collected

The goal of this Technical Questionnaire is to gather Subject-Matter Expert (SME) advices on the PALANTIR architecture, services, user experience and operational model.

Presentation of PALANTIR

Throughout the course of the PALANTIR project, the consortium will create a technical framework enabling the provision of next-generation, cost-effective Security-as-a-Service (SecaaS) services to Small and Medium Enterprises (SME) and Micro-Enterprises (ME), by leveraging novel technologies such as Network Function Virtualisation (NFV), Security Orchestration, Remote Attestation, Machine Learning (ML), Policy-based Remediation and Multi-attribute Risk Assessment. A general vision on the PALANTIR SecaaS platform for cyber-resiliency is depicted in Figure 15, showing the main operational blocks.

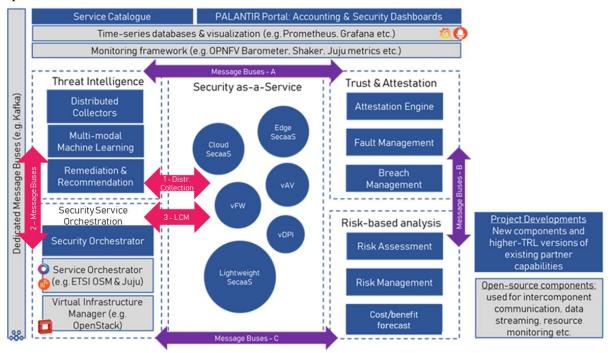


Figure 15: Overview of the PALANTIR proposed architecture

The security services are hosted on top of an NFV architecture, whose management and orchestration layer are enhanced with a dedicated Security Orchestration and Service Catalogue.

The Threat Intelligence component provides advanced analytics capabilities, based on ML and distributed collectors that can be part of the security services or can be monitoring the client network. The Remediation and Recommendation Module is responsible for defining the threat mitigation solution; as it can trigger deployment of new security services or reconfiguration of existing ones.

The Trust and Attestation component is responsible for monitoring the integrity of the security services – and the underlying hosting infrastructure – to ensure the correct operation of PALANTIR. In case of an attack or breach detection, a remediation procedure is deployed, which includes notification if needed.

Demonstration use cases

The consortium aims at demonstrating the PALANTIR solution in the following 3 use cases:

Document name:	Deliver	able 2.3. Requirer	Page:	72 of 91			
Reference:	1.0	Dissemination:	PU	Version:	1.0	Status:	Final



- 1. Securing private medical practices with lightweight SecaaS: Private medical practices are prime examples of MEs with high security and data protection needs. Private practices frequently suffer from critical data breaches and the staff is usually not in the position to handle a cyberattack. PALANTIR will illustrate at minimum two cases of attacks prevented by the Lightweight SecaaS gateway and/or Cloud SecaaS in this use case.
- 2. Uninterrupted Electronic Commerce with Cloud SecaaS: Small businesses with e-commerce operations are increasingly leveraging cloud services along with local infrastructure for expense savings, yet they do not always ensure that these services use strong online security measures. In this use case, PALANTIR will demonstrate a personalised enterprise-grade solution offered to the end-user at affordable cost by minimising cost of licenses, software and hardware.
- 3. Live Threat Intelligence Sharing in a large-scale Edge scenario: In this use case, the PALANTIR provider would be able to i) jointly analyse information from multiple clients to detect incidents which would remain unnoticed if each client was treated individually and ii) exploit the live threat intelligence feedback from the community of users directly into the local network of the user, through its provided gateway or in the network infrastructure.

Company & position (4 questions)¹

Question 1: What business sector does your company operate in?

Possible responses: IT services, IT equipment manufacturer, Academia, Other (free text).

IT services		12
Academia	7	
Other	5	
IT equipment manufacturer	3	

Other responses:

CONSULTING	2
Chemical Industry	1
consulting company (SME)	1
R&D	1

Question 2: What is the scope of your company?

Possible responses: Local, National, International

International	23	
National	4	

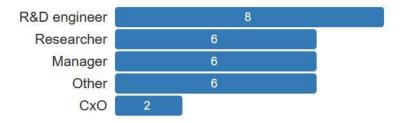
Question 3: What position do you have in your company?

Possible responses: R&D Engineer, Researcher, Product Manager, CxO, Manager, Other (free text).

¹ For every question in the Technical questionnaire, the SMEs have the option to choose not to answer.

Document name:	Deliverable 2.3. Requirements & High-Level Design – Final				Page:	73 of 91	
Reference:	1.0	Dissemination:	PU	Version:	1.0	Status:	Final



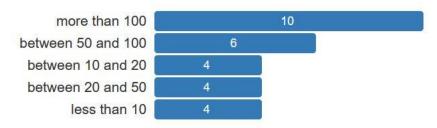


Other responses:

Business Development Executive	2
IS Auditor	1
Visiting professor	1
Director technologist	1
Sysadmin	1

Question 4: How many employees does your company have?

<u>Possible responses:</u> less than 10, between 10 and 20, between 20 and 50, between 50 and 100, more than 100.



Infrastructure-related questions (4 questions)

Question 5: Which attacks against the PALANTIR infrastructure should be prioritised (up to 3)?

<u>Possible responses:</u> Rootkit, Cryptojacking, Ransomware, Supply Chain attack, Counterfeit Products, Hardware Tampering (e.g. plugging USB device, changing components), Runtime OS or Software attacks, Network Configuration Tampering.

Attack type	Number of answer selection (should be prioritised)	Number of answer deselection (should not be prioritised)
Ransomware	16	10
Runtime OS or software attack	13	13
Rootkit	11	15
Network Configuration Tampering	9	17
Cryptojacking	7	19
Supply Chain attack	7	19
Hardware Tampering	4	22
Counterfeited Products	0	26

Question 6: How important are the following features for the PALANTIR infrastructure?

Possible responses: Not important, Mildly Important, Important, Very Important, Required Feature.

Document name:	Deliverable 2.3. Requirements & High-Level Design – Final				Page:	74 of 91	
Reference:	1.0	Dissemination:	PU	Version:	1.0	Status:	Final



- Patch level
- Software signature (the kernel, containers, etc. needs to be signed and the signature is validated before execution)
- Hardware authentication
- Service authentication
- Attestation (measurement and continual verification)
- Using best practices

Feature	Not important	Mildly important	Important	Very Important	Required
Best practices	0	2	3	4	14
Service authentication	0	0	6	7	10
Patch level	0	5	5	4	8
Attestation	0	3	5	8	6
Software signature	0	3	9	6	5
Hardware authentication	1	6	9	4	2

Question 7: Which deployment model should PALANTIR prioritise between on-premise or cloud-based?

<u>Possible responses:</u> On-Premise, On-Premise and Cloud-Based, Cloud-Based.

- For the Cybersecurity Services.
- For the PALANTIR orchestration.
- For the Threat Intelligence (e.g. AI/ML engine).
- For the Service Catalogue.
- For the PALANTIR Portal.
- For the Trust & Attestation component.
- For the Risk-based analysis component.

Component	On-Premise	On-Premise and Cloud-Based	Cloud-Based
Cybersecurity Services	7	12	4
Trust & Attestation	6	12	3
Threat Intelligence	4	15	4
Service Orchestration	4	12	7
Risk-based analysis	3	13	5
PALANTIR Portal	2	10	10
Service Catalogue	0	12	10

Question 8: What availability do you expect from the PALANTIR infrastructure (network, services)? Possible responses: 99.999%, 99.99%, 99.99%, 95%

99.9%		10	
99.99%	-	9	9
99.999%	2		
95%	2		

Document name:	Deliverable 2.3. Requirements & High-Level Design – Final				Page:	75 of 91	
Reference:	1.0	Dissemination:	PU	Version:	1.0	Status:	Final



Services-related questions (3 questions)

Question 9: Which services (up to 3) should PALANTIR prioritise?

<u>Possible responses:</u> Antivirus, Application-based Policies, Availability and Overloading Analysis, Backup Management, Data Exfiltration, Filtering, Firewalls, Honeypots, IDPS, Network Activity Monitoring, Network Isolation for Compromised Systems, Port and Service Scanning, Remote Attack Detection, Traffic Classifier, VPN Services, Other (free text).

Service	Yes (should be considered)	No
Firewalls	11	13
Network Activity Monitoring	10	14
IDPS	8	16
Remote Attack Detection	8	16
Port and Service Scanning	7	17
Traffic Classifier	6	18
Data Exfiltration	5	19
Antivirus	4	20
Network Isolation for Compromised Systems	4	20
Backup Management	3	21
Honeypots	1	23
VPN	1	23
Application-based Policies	0	24
Availability and Overloading Analysis	0	24
Filtering	0	24

<u>Question 10:</u> Which services (up to 3) should PALANTIR not consider (e.g., they should stay under direct control of the end-user)?

<u>Possible responses:</u> None, Antivirus, Application-based Policies, Availability and Overloading Analysis, Backup Management, Data Exfiltration, Filtering, Firewalls, Honeypots, IDPS, Network Activity Monitoring, Network Isolation for Compromised Systems, Port and Service Scanning, Remote Attack Detection, Traffic Classifier, VPN Services, Other (free text).

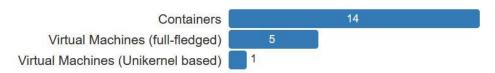
Service	Yes (should not be considered)	No
Antivirus	12	9
Backup Management	7	14
VPN	7	14
Firewalls	5	16
Honeypots	3	18
Application-based Policies	2	19
Filtering	2	19
Traffic Classifier	2	19
Data Exfiltration	1	20
Network Activity Monitoring	1	20
Port and Service Scanning	1	20

Document name:	Deliverable 2.3. Requirements & High-Level Design – Final				Page:	76 of 91	
Reference:	1.0	Dissemination:	PU	Version:	1.0	Status:	Final



Service	Yes (should not be considered)	No
Remote Attack Detection	1	20
Availability and Overloading Analysis	0	21
IDPS	0	21
Network Isolation for Compromised Systems	0	21


<u>Question 11:</u> What infrastructure abstraction technology should the PALANTIR services use? <u>Possible responses:</u> Containers, Virtual Machines (full-fledged), Virtual Machines (Unikernel based).



Threat Intelligence questions (7 questions)

Question 12: Which format should PALANTIR use when collecting network traffic?

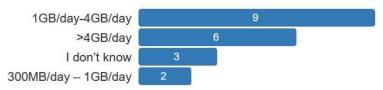
Possible responses: Network flows (.nfcapd), Full packet capture (.pcap), Other (free text)



Other response: "Both".


Question 13: What average amount of network traffic should PALANTIR expect in a day?

 $\underline{Possible\ responses:} < 300MB/day, 300MB/day - 1GB/day, 1GB/day, 1GB/day, > 4GB/day, I\ don't\ know, and the substitution of the substitution$



<u>Question 14:</u> Should PALANTIR consider AI-powered analytics solution that performs real-time monitoring of traffic metadata or periodic (offline) scans of packet captures?

<u>Possible responses:</u> real-time monitoring of traffic metadata, periodic (offline) scans of packet captures, both are equally important

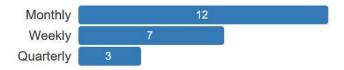


<u>Question 15:</u> How often does PALANTIR need to retrain its analytics models (to address network changes for example)?

<u>Possible responses:</u> Weekly, Monthly, Quarterly, Yearly, Never.

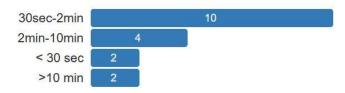
Document name:	Deliverable 2.3. Requirements & High-Level Design – Final				Page:	77 of 91	
Reference:	1.0	Dissemination:	PU	Version:	1.0	Status:	Final





<u>Question 16:</u> What do you consider an acceptable inference time for PALANTIR with regards to newly discovered threats using ML?

Possible responses: < 30 sec, 30sec-2min, 2min-10min, >10 min



<u>Question 17:</u> How important is it for PALANTIR to protect from the following types of attacks? <u>Possible responses:</u> Not important, Mildly Important, Important, Very Important, Required Feature.

- Volumetric/DDoS
- Man-in-the-middle
- APTs
- Malware
- Phishing

Attacks	Not important	Mildly important	Important	Very Important	Required
Malware	1	1	3	8	10
Man-in-the-middle	1	2	2	8	10
Volumetric/DDoS	0	5	6	5	7
Phishing	1	4	5	8	5
APTs	1	2	8	7	4

<u>Question 18:</u> Should PALANTIR present feedback regarding anomalies of network activity (potentially malicious behaviour), even if they are not labelled as specific/well-known threats?

Possible responses: Not important, Mildly Important, Important, Very Important, Required Feature.

Important		13	
Mildly Important	4		
Very Important	4		
Required Feature	2		

Threat Remediation (2 questions)

Question 19: How should PALANTIR remediate failures or attacks?

<u>Possible responses:</u> Automated Remediation, Recommended Remediation with Operator Authorisation, Policy-based Automated or Recommended Remediation.



Document name:	Deliverable 2.3. Requirements & High-Level Design – Final				Page:	78 of 91	
Reference:	1.0	Dissemination:	PU	Version:	1.0	Status:	Final



<u>Question 20:</u> How many possible remediation/mitigation actions – ordered by effectiveness (as calculated by PALANTIR) - should PALANTIR present?

Possible responses: All Recommended Remediations, Only The Most Effective.

Only The Most Effective 14

All Recommended Remediations 9

Risk-based Analysis (5 questions)

Question 21: What are the threats (up to 3) that PALANTIR must consider?

<u>Possible responses:</u> Unauthorised Access (attacker or employee error), Misuse of Information by Authorised Users, Data Leakage, Data Loss, Service Disruption.

Threats	Yes (should be considered)	No
Unauthorised Access	21	3
Data Leakage	19	5
Service Disruption	14	10
Data Loss	9	15
Misuse of Information	5	19

Question 22: Are there financial or legal penalties associated with those threats?

Possible responses: Financial, Legal, Both, No

- Unauthorised Access (attacker or employee error)
- Misuse of Information by Authorised Users
- Data Leakage
- Data Loss
- Service Disruption

Threats	Both	Financial	Legal	No			
Unauthorised Access	13	5	4	1			
Data Leakage	20	0	2	1			
Service Disruption	Due to a technical error, this question did not appear in the survey.						
Data Loss	12	9	1	1			
Misuse of Information	16	2	4	1			

<u>Question 23:</u> Would there likely be a revenue or profitability impact associated with those threats? <u>Possible responses:</u> No, Unlikely, Likely, Very Likely.

- Unauthorised Access (attacker or employee error)
- Misuse of Information by Authorised Users
- Data Leakage
- Data Loss
- Service Disruption

Threats		No	Unlikely	Li	kely	Very Likely
Unauthorised Access	S	0	3		10	10
Data Leakage		0	3		7	13
Service Disruption		0	4		14	5
Document name:	Deliverab	Deliverable 2.3. Requirements & High-Level Design – Final Page: 79 of 91				
Reference:	1.0 Di :	ssemination: PU	Version:	1.0	Status:	Final



Threats	No	Unlikely	Likely	Very Likely
Data Loss	0	3	9	11
Misuse of Information	0	7	8	8

Question 24: Would there likely be an impact to the day-to-day business operations associated with those threats?

Possible responses: No, Unlikely, Likely, Very Likely.

- Unauthorised Access (attacker or employee error)
- Misuse of Information by Authorised Users
- Data Leakage
- Data Loss
- Service Disruption

Threats	No	Unlikely	Likely	Very Likely
Unauthorised Access	0	9	9	4
Data Leakage	0	14	4	4
Service Disruption	0	2	2	18
Data Loss	0	2	7	13
Misuse of Information	0	14	7	1

<u>Question 25:</u> Would there likely be a reputational or brand impact associated with those threats? <u>Possible responses:</u> No, Unlikely, Likely, Very Likely.

- Unauthorised Access (attacker or employee error)
- Misuse of Information by Authorised Users
- Data Leakage
- Data Loss
- Service Disruption

Threats	No	Unlikely	Likely	Very Likely
Unauthorised Access	0	4	8	9
Data Leakage	0	2	6	13
Service Disruption	0	3	6	12
Data Loss	0	3	8	10
Misuse of Information	0	1	13	7

User Interface and Experience (6 questions)

Question 26: Which level of granularity should the security alerts have?

<u>Possible responses:</u> Low granularity / High Grouping, Balanced granularity and grouping, High Granularity / Low Grouping, Specific Alerts / No Grouping.

Balanced granularity and grouping		17
Low granularity / High Grouping	3	
High Granularity / Low Grouping	3	

Question 27: Which means/media do you prefer to receive security alerts?

Document name:	Deliverable 2.3. Requirements & High-Level Design – Final Page: 80 of 91				80 of 91		
Reference:	1.0	Dissemination:	PU	Version:	1.0	Status:	Final



<u>Possible responses (multiple answers allowed):</u> Web Application, Mobile Notifications, e-mail, SMS, CLI, Desktop GUI.

Media	Yes (preferred)	No
Web Application	15	8
Mobile Notifications	14	9
e-mail	14	9
CLI	5	18
Desktop GUI	5	18
SMS	3	20

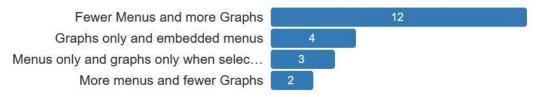
<u>Question 28:</u> Which UX should PALANTIR implement between a global unified security management UI, or a distinct management UI for each service?

<u>Possible responses:</u> One global UI, one UI per large group of services, one UI for few similar services, one UI per service.




Question 29: Which UX is preferable for cybersecurity: a management view based on graphs and visualizations, or one based on menus?

<u>Possible responses:</u> Menus only and graphs only when selected, More menus and fewer Graphs, Fewer Menus and more Graphs, Graphs only and embedded menus.



Question 30: How important is access to history of past threats?

<u>Possible responses:</u> Not important, Mildly Important, Important, Very Important, Required Feature.



<u>Question 31:</u> How important is it to you the threat knowledge sharing between users (SME, ME)? <u>Possible responses:</u> Not important, Mildly Important, Important, Very Important, Required Feature.

Very Important		11	
Important		9	
Mildly Important	2		
Not important	1		

Document name:	Deliverable 2.3. Requirements & High-Level Design – Final Page: 81 of 91				81 of 91		
Reference:	1.0	Dissemination:	PU	Version:	1.0	Status:	Final



GDPR compliance (5 questions)

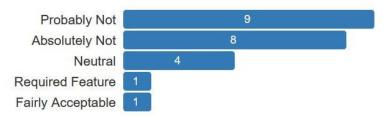
Question 32: Should PALANTIR perform the following data processing?

Possible responses: Absolutely Not, Probably Not, Neutral, Fairly Acceptable, Required Feature.

- Cloud-based processing of plaintext data.
- Cloud-based processing of anonymised data.
- On-Premise (hosted by PALANTIR) processing of plaintext data.
- On-Premise (hosted by PALANTIR) processing of anonymised data.
- Implement full identifiability of data.
- Implement partial identifiability of data.

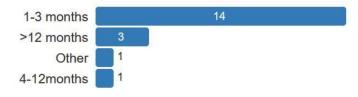
Data processing	Absolutely Not	Probably Not	Neutral	Fairly Acceptable	Required Feature
On-Premise of anonymised data	0	0	7	7	8
Cloud-based of anonymised data	0	2	6	11	3
Implement partial identifiability	0	2	14	4	1
On-Premise of plaintext data	2	4	7	6	3
Cloud-based of plaintext data	6	6	5	4	1
Implement full identifiability	8	9	4	1	1

Question 33: Should PALANTIR extract or track personal information from the monitored networks? Possible responses: Absolutely Not, Probably Not, Neutral, Fairly Acceptable, Required Feature.



Question 34: Which retention period for network data should PALANTIR implement?

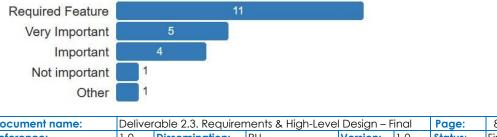
<u>Possible responses:</u> No data retention, <14 days, 1-3 months, 4-12months, >12 months, Other (free text).



Other response: "Configurable option".

Question 35: How important is GDPR compliance for PALANTIR?

Possible responses: Not important, Mildly Important, Important, Very Important, Required Feature.



Document name:	Deliverable 2.3. Requirements & High-Level Design – Final Page: 82 of 91				82 of 91		
Reference:	1.0	Dissemination:	PU	Version:	1.0	Status:	Final



Other response: "This is equal to the question if it will be legal or not".

Question 36: In addition to GDPR, which regulation should PALANTIR be compliant with (or facilitating)?

<u>Possible responses:</u> EU Open Internet Regulation, ePrivacy Directive, BEREC's Net Neutrality, EU Lawful Interception resolution, ISO27001 (Security audit), Other (free text), None.

Regulation	Yes (should be compliant with)	No
ISO27001 (Security audit)	12	4
EU Open Internet Regulation	7	9
ePrivacy Directive	7	9
EU Lawful Interception resolution	4	12
BEREC's Net Neutrality	2	14

Document name:	Delive	Deliverable 2.3. Requirements & High-Level Design – Final			Page:	83 of 91	
Reference:	1.0	Dissemination:	PU	Version:	1.0	Status:	Final



Appendix C.: Using the AHP Framework

AHP was proposed and developed by Thomas Saaty [1] in the early 1970s mainly for military purposes. The AHP is a multi-criteria decision-making approach. In the past, AHP was extensively used covering several application areas such as education [2], engineering [3], industry [4], manufacturing [5] and resource allocation [6]. Recently, AHP was widely used for selecting and ranking alternatives in the field of Information and Communication Technologies (ICT) [7]–[10].

Analytic Hierarchy Process is a structured technique for dealing with complex decisions. It describes a rational and comprehensive framework for decomposing an unstructured complex problem into a multilevel hierarchy of interrelated criteria, sub-criteria, and decision alternatives. By incorporating judgments on qualitative and quantitative criteria, AHP manages to quantify decision makers' preferences. The priorities of criteria, sub-criteria and alternatives are finally reached by combining these judgments.

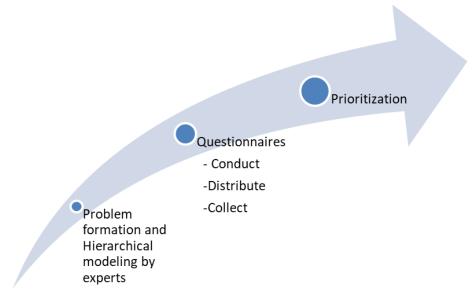


Figure 16: Analytic Hierarchy Process steps

Figure 16 illustrates the required steps of AHP. In the first step, the problem that is investigated is formed while criteria and sub-criteria contributing to objective's satisfaction are determined through interviews and/or group discussions with experts. The multi-level hierarchy is then constructed (Figure 17) consisting of three levels. In the first level, the objective under investigation is shown. In this work, the factors affecting the adoption and evolution of PALANTIR and its proposed solution in general is examined. In the next level, the criteria, Cr_k with k=1,2,...,N and N the total number of criteria, participating in the decision-making process are determined. Criteria should be general enough, incorporating several features resulting in a rough description of the objective. In the lower level, criteria are further analysed into their sub-criteria SCr_{jk} , where $j=1,2,...,M_k$ and M_k is the number of sub-criteria under criterion k. Sub-criteria represent a specific feature characterizing a criterion. Identification of criteria and sub-criteria is accomplished based on the focus of their preferential independence.

Document name:	Deliverable 2.3. Requirements & High-Level Design – Final Page:			Page:	84 of 91		
Reference:	1.0	Dissemination:	PU	Version:	1.0	Status:	Final



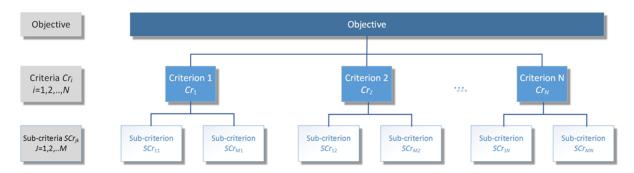


Figure 17: Multi-level hierarchy of interrelated criteria and sub-criteria

Once the hierarchical structure is constructed and criteria and sub-criteria are determined, appropriate questionnaires are conducted and distributed to experts (step 2 in AHP, pictured in Figure 16). This procedure is based on pairwise judgments of experts from the second to the lowest level of the hierarchy. In each level, the criteria (sub-criteria) are compared pair wise according to their degree of influence and based on the specified criteria in the higher level. The described comparisons are performed using the standardised nine levels scale shown in Table 11.

Intensity of importance	Definition	Explanation
1	Equal importance	The two criteria contribute equally
3	Moderate importance	Experience and judgment favour one criteria
5	Strong importance	A criterion is strongly favoured
7	Very strong importance	A criterion is very strong dominant
9	Extreme importance	A criterion is favoured by at least an order of magnitude
2, 4, 6, 8	Intermediate values	Used to compromise between two of the above numbers

Table 11: The Saaty Rating Scale

The set of pairwise comparisons on the N criteria results in an $N \times N$ evaluation matrix $A=[A_{ij}]$ in which the elements A_{ij} (>0) represent the relative importance of criterion Cr_i compared to Cr_j . It should be noted that $A_{ii}=1$ for every i while matrix A is symmetrical across the main diagonal that is $A_{ji}=1/A_{ij}$. The same steps are followed regarding sub-criteria of each criterion k and the results are summarised in a similar to A matrix called A_k .

The last step (step 3 in AHP, pictured in Figure 16) towards the evaluation of the objectives is the estimation of criteria and sub-criteria weights, w_k and s_{jk} respectively. This requires the calculation of the principal eigenvector $\mathbf{v}=[v_k]$ (or $\mathbf{u}_k=[u_{ik}]$) that is the eigenvector corresponding to the maximum eigenvalue λ_{\max} (principal eigenvalue) of matrix \mathbf{A} (or \mathbf{A}_k). The weights of criterion k and of its sub-criterion k are given by:

$$w_k = \frac{v_k}{\sum_{i=1}^N v_i} \tag{1}$$

$$S_{jk} = \frac{u_{jk}}{\sum_{i=1}^{M_k} u_{ik}}$$
 (2)

where N and M_k is the number of criteria and sub-criteria of criterion k respectively.

Document name:	Deliverable 2.3. Requirements & High-Level Design – Final						85 of 91
Reference:	1.0	Dissemination:	PU	Version:	1.0	Status:	Final



Consistency of pairwise comparison matrices

In order to maintain a certain quality level of a decision, the consistency of the data should also be investigated during the analysis. It should be noted that the rank of matrix A (or A_k) equals to 1 and $\lambda_{\text{max}}=N$ (or M_k) if the pairwise comparisons are completely consistent. In this case, weights can be estimated by normalizing any of the columns or rows of A (A_k). A consistency index (CI) was introduced by Saaty in 1977:

$$CI = \frac{\lambda_{\text{max}} - N}{N - 1} \tag{3}$$

where λ_{max} is the largest (maximum) eigenvalue and N is the number of criteria. The final consistency ratio (CR), showing how consistent the judgments have been relative to large samples of purely random judgments, is given by:

$$CR = \frac{CI}{RI} \tag{4}$$

where RI is the random index calculated as the average CI across a large number of randomly filled matrices using the scale described earlier in this section. The random indices for several values of N were calculated by Saaty (2003) and are given in Table 12. The consistency ratio should be less than 0.1. A CR larger than the tolerable level of 0.1 demonstrates the need to exclude the pairwise comparison matrix of this respondent for further analysis so as not affecting the overall accuracy of the results.

Table 12: RI values for different values of *n*

n	1	2	3	4	5	6	7	8	9
RI	0	0	0.58	0.90	1.12	1.24	1.32	1.41	1.45

References of Appendix C.

- [1] T. L. Saaty, "A scaling method for priorities in hierarchical structures," *J. Math. Psychol.*, 1977, doi: 10.1016/0022-2496(77)90033-5.
- [2] A. M. A. Bahurmoz, "The Analytic Hierarchy Process at Dar Al-Hekma, Saudi Arabia," *Interfaces (Providence).*, 2003, doi: 10.1287/inte.33.4.70.16374.
- [3] A. Kengpol and C. O'Brien, "Development of a decision support tool for the selection of advanced technology to achieve rapid product development," *Int. J. Prod. Econ.*, 2001, doi: 10.1016/S0925-5273(00)00016-5.
- [4] G. Noci and G. Toletti, "Selecting quality-based programmes in small firms: A comparison between the fuzzy linguistic approach and the analytic hierarchy process," *Int. J. Prod. Econ.*, 2000, doi: 10.1016/S0925-5273(99)00131-0.
- [5] M. M. Albayrakoglu, "Justification of new manufacturing technology: A strategic approach using the analytical hierarchy process," *Prod. Invent. Manag. J.*, 1996.
- [6] R. W. Saaty, "The Analytic Hierarchy Process: Planning, Priority Setting, Resource Allocation (Decision Making Series)," *Math. Model.*, 1980.
- [7] G. Dede, T. Kamalakis, and D. Varoutas, "Evaluation of optical wireless technologies in home networking: An analytical hierarchy process approach," *J. Opt. Commun. Netw.*, 2011, doi: 10.1364/JOCN.3.000850.
- [8] G. Dede, T. Kamalakis, and D. Varoutas, "Towards a roadmap for future home networking systems: An analytical hierarchy process approach," *IEEE Syst. J.*, 2011, doi: 10.1109/JSYST.2011.2158683.
- [9] S. Nikou, J. Mezei, and H. Bouwman, "Analytic Hierarchy Process (AHP) approach for selecting mobile service category: (Consumers' preferences)," 2011, doi: 10.1109/ICMB.2011.29.
- [10] Q. Song and A. Jamalipour, "Network selection in an integrated wireless lan and UMTS

Document name:	Deliverable 2.3. Requirements & High-Level Design – Final						86 of 91
Reference:	1.0	Dissemination:	PU	Version:	1.0	Status:	Final



environment using mathematical modeling and computing techniques," *IEEE Wirel. Commun.*, 2005, doi: 10.1109/MWC.2005.1452853.

Document name:	Deliverable 2.3. Requirements & High-Level Design – Final						87 of 91
Reference:	1.0	Dissemination:	PU	Version:	1.0	Status:	Final



Appendix D.: Advisory Board feedback

This section lists extracts of the feedback from the PALANTIR AB's members. It is used in section 2.2 as an additional source for the origin of the requirements.

AB feedback #1

"Attestation is a key component to enhance cybersecurity. It is true that it introduces complexity in the overall architecture, but that additional cost is definitely worth spending."

About attestation: "It is definitely a useful technology, as long as it can be implemented easily, as it also tends to be very hardware/platform dependent."

These feedbacks provide a confirmation of the following requirement:

• R1.4.1: PALANTIR SHOULD deploy mechanisms for the periodic attestation of the platform and the running applications', services', and configurations' integrity.

AB feedback #2

What is the optimal strategy for generalising PALANTIR analytics capabilities in all deployments (e.g., same ML/DL models but re-trained on each deployment, different models per deployment etc.)?

"Considering the different levels of complexity shown by different scenarios covered by the presented UCs, I think reusing the same models and just relying on retraining would be inefficient. I suggest to adopt a kind of a "modular" approach, where pre-defined models are shaped in a tailor-made fashion for a limited number of possible scenarios (not necessarily coincident with the 3 UCs, there could be more). Such pre-cut models could be further "personalized" with some re-training based on specific UCs for maximum flexibility. Unfortunately, new threats come up every day, so frequent retraining has to be considered as a good practice. I don't have enough information to propose a specific timing for this task though..."

This feedback provides a confirmation of the following requirements:

- R1.5.8: The platform SHALL provide periodic retrain functionalities for its analytics components (e.g., on a monthly basis).
- R2.6.1: The PALANTIR architecture SHOULD follow a layered and modular approach.
- R2.6.2: The PALANTIR modularity level SHOULD allow enough independence of all modules so as if any module needs to be replaced, this has no consequences to the other modules.

AB feedback #3

What are the most common practices regarding training data retention? How often should the TI models be retrained?

"That depends on the AI algorithm. It is up to the developer to decide whether it's done periodically or if there are any useful KPIs that can be monitored. It's not easy to answer unless someone delves deep into the AI/ML components of the project."

"Operationalised AI through MLOps platforms that allow easier retraining and management of models/data etc."

These feedbacks provide some additional information to the following requirement:

• R1.5.8: The platform SHALL provide periodic retrain functionalities for its analytics components (e.g., on a monthly basis).

AB feedback #4

"Open-source code when you can, organize a hackathon etc", as well as "Transparency would be part of the incentive design, as well as a kind of a 'competition' among the developers (...), contributors would not work just for money compensation, (...) would set up the typical mechanisms ruling open-source communities, where developers feel rewarded when their contribution is visible and their

Document name:	Deliverable 2.3. Requirements & High-Level Design – Final						88 of 91
Reference:	1.0	Dissemination:	PU	Version:	1.0	Status:	Final



knowledge is recognized. Mockup / sample data would be essential (...) believe in open-source peer review and wiki-like communities: (...) afraid a separate / dedicated reviewers' group would be too complicated and inefficient (...) would leave the review to the developers' community, introducing a bounty-like mechanism for bugs detection and changes / improvement proposal".

This feedback provides a confirmation of the following requirements:

- R1.3.8: The security capabilities SHOULD be available in source form and publicly shared so as to allow reusing by others as well as logic auditing.
- R2.7.3: PALANTIR SHOULD follow industry best practices and be easy to use and extend by external parties for open-source components.
- R2.7.5: PALANTIR SHOULD reuse existing open-source software and tools, where it is appropriate and possible according to the license.



Appendix E.: Summary of changes since D2.1

- 1. The definition of the following requirements has been updated:
 - R1.2.2, R1.2.3 and R1.2.4 have been generalised to indicate that the environment in which PALANTIR run is not limited or expected to be a 5G-capable infrastructure.
 - R1.2.6 has been refactored to better understand the expected goal.
 - R1.3.7 was slightly changed to better accommodate the dependencies of the CNFs, which are less strict than when handling VNFs and the registration of their images in the VIM.
 - R1.3.16 has been generalised to align with the latest deployment decisions, so to indicate that SDN is not necessarily the final mechanism to leverage when controlling the network as required to allow SecaaS operations, but one of them.
 - R1.3.32 and R1.3.33 have been introduced, which relates to the Service Matching component.
- 2. More details have been provided regarding SCO:
 - The SO has an updated internal design diagram, as well as an updated list of modules, where some are newly added (configuration, policies, attestation & remediation) and some are renamed and deleted (events is renamed into policies, old policies is deleted). This section extends the technical details already provided in D3.1, and greatly extends and updates those provided in D2.1. This data is aligned with the latest implemented functionalities and design decisions.
 - R1.3.1 and R1.4.1 were also mapped to the SO, since it interacts with the NFV orchestrator for
 the instantiation of SCs (R1.3.1) and the SO also contributes to the attestation of the running SC
 instances, as it provides runtime information on the instances of the Security Capabilities and
 its environment.
 - Interactions between SO and other components and subcomponents were revised. Specifically, the interaction with TAR (both AE and RS) was adjusted to the latest behaviour, and the interaction with SM was introduced.
 - The interactions between SCC and other components and subcomponents were also revised to introduced that with the SM.
- 3. Regarding the SC-Portal interaction, the information generated in the SCs is collected by the TI and SO as the components connected with the SCs. The connection between SC and Portal has been removed.
- 4. The TAR is subject to changes in intercomponent interaction. Specifically:
 - SCHI-AE: Attestation proof is fetched from SCHI by AE using AE agent REST API.
 - AE-SCO: AE sends the attestation results to RS, which then notifies recovery actions to SCO.
 - AE-SCC: SCO hosts an Attestation Engine plugin that interacts with the AE through a Kafka topic to update Reference Measurement to AE.
 - RS-SO: RS exploit SO's health-check interface to determine any fault occurring in the instances of security capabilities.
- 5. Introduction of several subcomponents:
 - The Incident Response (IR) is now considered as part of the Fault & Breach Management. It is implemented as a is implemented as a stand-alone sub-component, a finite-state machine, that specifically focuses on remediation actions related to cybersecurity threats (i.e., attacks).
 - The Recovery Service (RS) is implemented as a stand-alone sub-component of the Fault & Breach It is a finite-state machine that specifically focuses on actions related to monitoring of health of PALANTIR infrastructure and triggering actions to mitigate faults.

Document name:	Deliverable 2.3. Requirements & High-Level Design – Final						90 of 91
Reference:	1.0	Dissemination:	PU	Version:	1.0	Status:	Final



- The Accounting Dashboard is explicated as a Portal subcomponent.
- The Service Matching is appended as a subcomponent of the Portal.
- 6. The AHP methodology description moved to Appendix C.: Using the AHP Framework.
- 7. Addition of Appendix D. Advisory Board feedback.